For Research Use Only

IL-10RB Recombinant Matched Antibody Pair, PBS Only




Catalog Number: MP01631-1

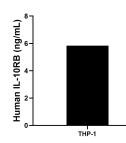
Capture Antibody Information	Catalog Number: 84858-2-PBS	Clone ID: 242302B1	Conjugate: Unconjugated
	Host: Rabbit	Reactivity: human	Full name: interleukin 10 receptor, beta
	Isotype: IgG	GenBank: BC001903	Gene ID: 3588
	Purification Method: Protein A purification		
Detection Antibody Information	Catalog Number: 84858-1-PBS	Clone ID: 242302A3	Conjugate: Unconjugated
	Host: Rabbit	Reactivity: human	Full name: interleukin 10 receptor, beta
	Isotype: IgG	GenBank: BC001903	Gene ID: 3588
	Purification Method: Protein A purification		
Applications	Tested Applications: Cytometric bead array, Sandwich ELISA	Range: 0.156-20 ng/mL (Cytometric Bead Array) 0.313-20 ng/mL (Sandwich ELISA)	Recommended Dilutions: It is recommended that this reagent should be titrated in each testing system to obtain optimal results.
Product Information	MP01631-1 targets IL-10RB in immunoassays as a matched antibody pair. Validated in Cytometric bead array, Sandwich ELISA.		
	Capture antibody: IL-10RB Recombinant antibody, PBS Only (Capture) 84858-2-PBS (242302B1). 100 μ g. Concentration 1 mgl/ml.		
	Detection antibody: IL-10RB Recombinant antibody, PBS Only (Detector) 84858-1-PBS (242302A3). 100 μ g. Concentration 1 mgl/ml.		
	Unconjugated rabbit recombinant monoclonal antibody pair in PBS only storage buffer at a concentration of 1 mg/mL, ready for conjugation. Created using Proteintech's proprietary in-house recombinant technology. Recombinant production enables unrivalled batch-to-batch consistency, easy scale-up, and future security of supply		
	Matched antibody pairs are designed for use in a variety of assays and platforms that require matched antibody pairs.		
	Antibody use should be optimized for each application and assay.		
Storage	Storage: Store at -80°C. The product is shipped with ice pach Storage buffer: PBS only	ks. Upon receipt, store it immediately a	at -80°C

For technical support and original validation data for this product please contact:T: 4006900926E: Proteintech-CN@ptglab.comW: ptgcn.com

This product is exclusively available under Proteintech Group brand and is not available to purchase from any other manufacturer.

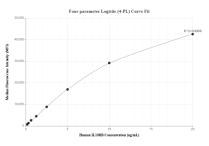
Selected Validation Data





Sandwich ELISA standard curve of MP01631-1, Human IL-10RB Recombinant Matched Antibody Pair - PBS only. 84858-2-PBS was coated to a plate as the capture antibody and incubated with serial dilutions of standard Eg3446. 84858-1-PBS was HRP conjugated as the detection antibody. Range: 0.313-20 ng/mL

The mean IL-10RB concentration was determined to be 5.84 ng/mL in THP-1 cell extract based on a 4.40 mg/mL extract load.



Cytometric bead array standard curve of MP01631-1, IL-10RB Recombinant Matched Antibody Pair, PBS Only. Capture antibody: 84858-2-PBS. Detection antibody: 84858-1-PBS. Standard: Eg3446. Range: 0.156-20 ng/mL