For Research Use Only

SWAP70 Recombinant Matched Antibody Pair, PBS Only



Catalog Number: MP00645-3


Capture Antibody Information	Catalog Number: 83646-3-PBS	Clone ID: 240641G7	Conjugate: Unconjugated
	Host: Rabbit	Reactivity: human	Full name: SWAP-70 protein
	Isotype: IgG	GenBank: BC000616	Gene ID: 23075
	Purification Method: Protein A purification	Immunogen Catalog Number: Ag34855	
Detection Antibody Information	Catalog Number: 83646-2-PBS	Clone ID: 240641H2	Conjugate: Unconjugated
	Host: Rabbit	Reactivity: human	Full name: SWAP-70 protein
	Isotype: IgG	GenBank: BC000616	Gene ID: 23075
	Purification Method: Protein A purification	Immunogen Catalog Number: Ag34855	
Applications	Tested Applications: Cytometric bead array, Sandwich ELISA	Range: 0.313-40 ng/mL (Cytometric Bead Array) 0.781-50 ng/mL (Sandwich ELISA)	Recommended Dilutions: It is recommended that this reagent should be titrated in each testing system to obtain optimal results.
Product Information	MP00645-3 targets SWAP70 in immunoassays as a matched antibody pair. Validated in Cytometric bead array, Sandwich ELISA.		
	Capture antibody: SWAP70 Recombinant antibody, PBS Only (Capture) 83646-3-PBS (240641G7). 100 μ g. Concentration 1 mgl/ml.		
	Detection antibody: SWAP70 Recombinant antibody, PBS Only (Detector) 83646-2-PBS (240641H2). 100 μ g. Concentration 1 mgl/ml.		
	Alternative SWAP70 matched antibody pairs: MP00645-1, MP00645-2		
	Unconjugated rabbit recombinant monoclonal antibody pair in PBS only storage buffer at a concentration of 1 mg/mL, ready for conjugation. Created using Proteintech's proprietary in-house recombinant technology. Recombinant production enables unrivalled batch-to-batch consistency, easy scale-up, and future security of supply.		
	Matched antibody pairs are designed for use in a variety of assays and platforms that require matched antibody pairs.		
	Antibody use should be optimized for each application and assay.		
Storage	Storage: Store at -80°C. The product is shipped with ice packs. Upon receipt, store it immediately at -80°C Storage buffer: PBS only		

 For technical support and original validation data for this product please contact:

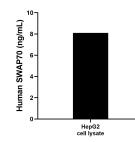
 T: 4006900926
 E: Proteintech-CN@ptglab.com
 W: ptgcn.com

This product is exclusively available under Proteintech Group brand and is not available to purchase from any other manufacturer.

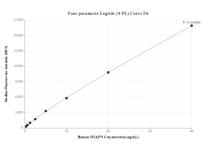
Selected Validation Data



Sandwich ELISA standard curve of MP00645-3, Human SWAP70 Recombinant Matched Antibody Pair - PBS only. 83646-3-PBS was coated to a plate as the capture antibody and incubated with serial dilutions of standard Ag34855. 83646-2-PBS was HRP conjugated as the detection antibody. Range: 0.781-50 ng/mL



HepG2 cell lysate was measured. The human SWAP70 concentration of detected samples was determined to be 8.1 ng/mL (based on a 1.2 mg/mL extract load).



Cytometric bead array standard curve of MP00645-3, SWAP70 Recombinant Matched Antibody Pair, PBS Only. Capture antibody: 83646-3-PBS. Detection antibody: 83646-2-PBS. Standard: Ag34855. Range: 0.313-40 ng/mL