For Research Use Only

Mouse Osteopontin Recombinant Matched Antibody Pair, PBS Only




Catalog Number: MP00400-2

Capture Antibody Information	Catalog Number: 83413-5-PBS	Clone ID: 240250H3	Conjugate: Unconjugated
	Host: Rabbit	Reactivity: mouse	Full name: secreted phosphoprotein 1
	Isotype: IgG	GenBank: NM_001204233.1	Gene ID: 20750
	Purification Method: Protein A purification		
Detection Antibody Information	Catalog Number: 83413-4-PBS	Clone ID: 240250F11	Conjugate: Unconjugated
	Host: Rabbit	Reactivity: mouse	Full name: secreted phosphoprotein 1
	Isotype: IgG	GenBank: NM_001204233.1	Gene ID: 20750
	Purification Method: Protein A purification		
Applications	Tested Applications: Cytometric bead array, Sandwich ELISA	Range: 0.313-40 ng/mL (Cytometric Bead Array) 78.1-5000 pg/mL (Sandwich ELISA)	Recommended Dilutions: It is recommended that this reagent should be titrated in each testing system to obtain optimal results.
Product Information	MP00400-2 targets Osteopontin in immunoassays as a matched antibody pair. Validated in Cytometric bead array, Sandwich ELISA.		
	Capture antibody: Mouse Osteopontin Recombinant antibody, PBS Only (Capture/Detector) 83413-5-PBS (240250H3). 100 μ g. Concentration 1 mgl/ml.		
	Detection antibody: Mouse Osteopontin Recombinant antibody, PBS Only (Detector) 83413-4-PBS (240250F11). 100 μ g. Concentration 1 mgl/ml.		
	Unconjugated rabbit recombinant monoclonal antibody pair in PBS only storage buffer at a concentration of 1 mg/mL, ready for conjugation. Created using Proteintech's proprietary in-house recombinant technology. Recombinant production enables unrivalled batch-to-batch consistency, easy scale-up, and future security of supply		
	Matched antibody pairs are designed for use in a variety of assays and platforms that require matched antibody pairs.		
	Antibody use should be optimized for each application and assay.		
Storage	Storage: Store at -80°C. The product is shipped with ice packs. Upon receipt, store it immediately at -80°C Storage buffer: PBS only		

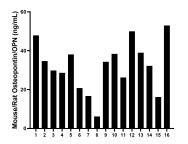
For technical support and original validation data for this product please contact:T: 4006900926E: Proteintech-CN@ptglab.comW: ptgcn.com

This product is exclusively available under Proteintech Group brand and is not available to purchase from any other manufacturer.

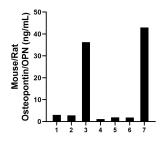
Selected Validation Data



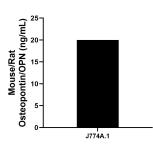
Sandwich ELISA standard curve of MP00400-2, mouse/rat Osteopontin Recombinant Matched Antibody Pair - PBS only. 83413-5-PBS was coated to a plate as the capture antibody and incubated with serial dilutions of standard Eg0317. 83413-4-PBS was HRP conjugated as the detection antibody. Range: 78.1-5000 pg/mL

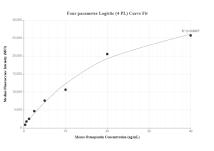


Serum of sixteen mice was measured. The Osteopontin concentration of detected samples was determined to be 32.0 ng/mL with a range of 6.2 - 53.0 ng/mL



Serum of seven rats was measured. The Osteopontin concentration of detected samples was determined to be 12.8 ng/mL with a range of 1.1 - 43.0 ng/mL





J774A.1 mouse reticulum cell sarcoma macrophage cells were cultured in DMEM supplemented with 10% fetal bovine serum, 2.5 mM L-glutamine, 100 U/mL penicillin and 100 μ g/mL streptomycin sulfate. An aliquot of the cell culture supernatant was removed, assayed for mouse/rat Osteopontin and measured 20.0 ng/mL.

Cytometric bead array standard curve of MP00400-2, MOUSE Osteopontin Recombinant Matched Antibody Pair, PBS Only. Capture antibody: 83413-5-PBS. Detection antibody: 83413-4-PBS. Standard: Eg0317. Range: 0.313-40 ng/mL