For Research Use Only

HIRA Recombinant Matched Antibody Pair, PBS Only

www.ptgcn.com

Catalog Number: MP00291-1

Capture Antibody Information

Catalog Number: Clone ID: 83194-3-PBS 240006C5 Host: Reactivity: Rabbit human GenBank:

NM_003325 **Purification Method:** Immunogen Catalog Number:

Protein A purification Ag34439

Detection Antibody Information

Catalog Number: Clone ID: 83194-1-PBS 240006A7 Host: Reactivity: Rabbit human

Isotype: GenBank: IgG NM_003325

Purification Method: Immunogen Catalog Number:

Protein A purification Ag34439

Applications

Tested Applications:

Cytometric bead array, Sandwich

ELISA

Isotype

Range:

0.625-20 ng/mL (Cytometric Bead

0.313-20 ng/mL (Sandwich ELISA)

Conjugate: Unconjugated

Full name:

HIR histone cell cycle regulation defective homolog A (S. cerevisiae)

7290

Conjugate: Unconjugated Full name:

HIR histone cell cycle regulation defective homolog A (S. cerevisiae)

Gene ID: 7290

Recommended Dilutions:

It is recommended that this reagent should be titrated in each testing system to obtain optimal results.

Product Information

MP00291-1 targets HIRA in immunoassays as a matched antibody pair. Validated in Cytometric bead array, Sandwich ELISA.

Capture antibody: HIRA Recombinant antibody, PBS Only (Capture) 83194-3-PBS (240006C5). 100 μg. Concentration 1 mgl/ml.

Detection antibody: HIRA Recombinant antibody, PBS Only (Detector) 83194-1-PBS (240006A7). 100 $\,\mu$ g. Concentration 1 mgl/ml.

Alternative HIRA matched antibody pairs: MP00291-2

Unconjugated rabbit recombinant monoclonal antibody pair in PBS only storage buffer at a concentration of 1 mg/mL, ready for conjugation. Created using Proteintech's proprietary in-house recombinant technology. Recombinant production enables unrivalled batch-to-batch consistency, easy scale-up, and future security of supply.

Matched antibody pairs are designed for use in a variety of assays and platforms that require matched antibody pairs.

Antibody use should be optimized for each application and assay.

Storage

Storage:

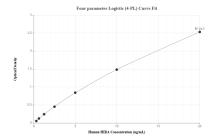
Store at -80°C.

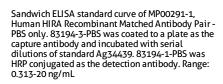
The product is shipped with ice packs. Upon receipt, store it immediately at -80°C

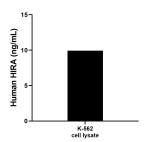
Storage buffer:

PBS only

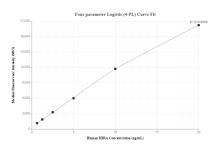
Selected Validation Data







K-562 cell lysates were measured. The human HIAR concentration of detected samples was determined to be 9.93 ng/mL (based on a 4.5 mg/mL extract load) in K-562 cell lysate.



Cytometric bead array standard curve of MP00291-1, HIRA Recombinant Matched Antibody Pair, PBS Only. Capture antibody: 83194-3-PBS. Detection antibody: 83194-1-PBS. Standard: Ag34439. Range: 0.625-20 ng/mL