



# IHCeasy PPP3R1 Ready-To-Use IHC Kit

Catalog Number: KHC2358

**General Information** 

Sample type: FFPE tissue Cited sample type: Reactivity: Human, Mouse, Rat Cited Reactivity: Assay type: Immunohistochemistry Primary antibody type: Rabbit Polyclonal

Secondary antibody type: Polymer-HRP-Goat anti-Rabbit

#### Kit Component

Component	Size	Concentration
Antigen Retrieval Buffer	100 mL	50×
Washing Buffer	100 mL ×2	20×
Blocking Buffer	5 mL	RTU
Primary Antibody	5 mL	RTU
Secondary Antibody	5 mL	RTU
Chromogen Component A	0.2 mL	RTU
Chromogen Component B	4 mL	RTU
Signal Enhancer	5 mL	RTU
Counter Staining Reagent	5 mL	RTU
Mounting Media	5 mL	RTU
Control Slide	1 slide (Optional)	FFPE
Datasheet	1 Copy	
Manual	1 Copy	

## Storage Instructions

All the reagents are stored at 2-8°C. The kit is stable for 6 months from the date of receipt.

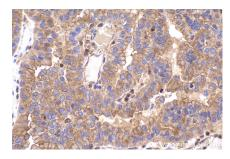
### Background

Protein phosphatase 3 (PPP3, formerly PP2B, Calcineurin), a serine/threonine protein phosphatase, is a heterodimer composed of one catalytic subunit (PPP3C, Calcineurin A) and one regulatory subunit (PPP3R, Calcineurin B). PPP3R has two isoforms, PPP3R1 and PPP3R2. PPP3R1 is ubiquitously expressed in different tissues and is coded by the PPP3R1 gene which was mapped recently to human chromosome 2. PPP3R1 has four functional calcium-binding sites.

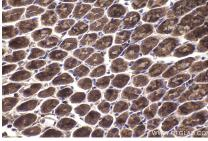
### **Synonyms**

CNB1, CNB, CNA2, CALNB1, Calcineurin subunit B type 1

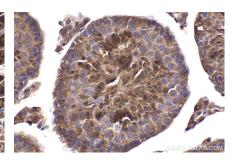
#### **Selected Validation Data**



Immunohistochemical analysis of paraffinembedded human renal cell carcinoma tissue slide using KHC2358 (PPP3R1 IHC Kit).



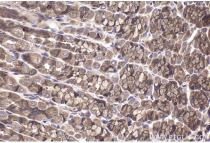
Immunohistochemical analysis of paraffinembedded mouse stomach tissue slide using KHC2358 (PPP3R1 IHC Kit).



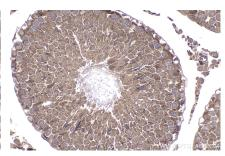
Immunohistochemical analysis of paraffinembedded mouse testis tissue slide using KHC2358 (PPP3R1 IHC Kit).



Immunohistochemical analysis of paraffinembedded rat brain tissue slide using KHC2358 (PPP3R1 IHC Kit).



Immunohistochemical analysis of paraffinembedded rat stomach tissue slide using KHC2358 (PPP3R1 IHC Kit).



Immunohistochemical analysis of paraffinembedded rat testis tissue slide using KHC2358 (PPP3R1 IHC Kit).