

For Research Use Only

IHCeasy HNRNPM Ready-To-Use IHC Kit

Catalog Number: KHC2309

General Information

Sample type: FFPE tissue Cited sample type: Reactivity: Human, Mouse, Rat Cited Reactivity: Assay type: Immunohistochemistry Primary antibody type: Rabbit Polyclonal Secondary antibody type: Polymer-HRP-Goat anti-Rabbit

Kit Component

Component	Size	Concentration
Antigen Retrieval Buffer	100 mL	50×
Washing Buffer	100 mL ×2	20×
Blocking Buffer	5 mL	RTU
Primary Antibody	5 mL	RTU
Secondary Antibody	5 mL	RTU
Chromogen Component A	0.2 mL	RTU
Chromogen Component B	4 mL	RTU
Signal Enhancer	5 mL	RTU
Counter Staining Reagent	5 mL	RTU
Mounting Media	5 mL	RTU
Control Slide	1 slide (Optional)	FFPE
Datasheet	1 Сору	
Manual	1 Сору	

Storage Instructions

All the reagents are stored at 2-8°C. The kit is stable for 6 months from the date of receipt.

HNRNPM, also named as NAGR1, is a 730 amino acid protein, which localizes in nucleus. HNRNPM as a pre-mRNA binding protein in vivo, binds avidly to poly(G) and poly(U) RNA homopolymers in vitro. HNRNPM is Involved in splicing. HNRNPM acts as a receptor for carcinoembryonic antigen in Kupffer cells, may initiate a series of signaling events leading to tyrosine phosphorylation of proteins and induction of IL-1 alpha, IL-6, IL-10 and tumor necrosis factor alpha cytokines.

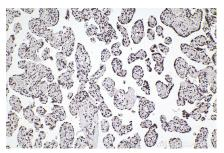
Background

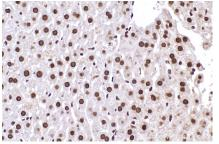
Synonyms

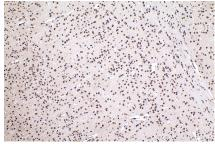
NAGR1, HTGR1, HNRPM4, HNRPM, HNRNPM4

For technical support and original validation data for this product please contact: T: 4006900926 E: Proteintech-CN@ptglab.com W: ptgcn.com This product is exclusively available under Proteintech Group brand and is not available to purchase from any other manufacturer.

Selected Validation Data



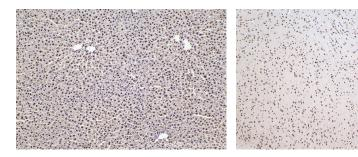




Immunohistochemical analysis of paraffinembedded human placenta tissue slide using KHC2309 (HNRNPM IHC Kit).

Immunohistochemical analysis of paraffinembedded mouse liver tissue slide using KHC2309 (HNRNPM IHC Kit).

Immunohistochemical analysis of paraffinembedded mouse brain tissue slide using KHC2309 (HNRNPM IHC Kit).



Immunohistochemical analysis of paraffinembedded rat liver tissue slide using KHC2309 (HNRNPM IHC Kit). Immunohistochemical analysis of paraffinembedded rat brain tissue slide using KHC2309 (HNRNPM IHC Kit).