



# IHCeasy ANK1 Ready-To-Use IHC Kit

Catalog Number: KHC2191

**General Information** 

Sample type: FFPE tissue Cited sample type: Reactivity: Human, Mouse Cited Reactivity: Assay type: Immunohistochemistry Primary antibody type: Rabbit Polyclonal

Secondary antibody type: Polymer-HRP-Goat anti-Rabbit

#### Kit Component

Antigen Retrieval Buffer 100 mL	50×
Washing Buffer 100 mL × 2	20×
Blocking Buffer 5 mL	RTU
Primary Antibody 5 mL	RTU
Secondary Antibody 5 mL	RTU
Chromogen Component A 0.2 mL	RTU
Chromogen Component B 4 mL	RTU
Signal Enhancer 5 mL	RTU
Counter Staining Reagent 5 mL	RTU
Mounting Media 5 mL	RTU
Control Slide 1 slide (Optional)	FFPE
Datasheet 1 Copy	
Manual 1 Copy	

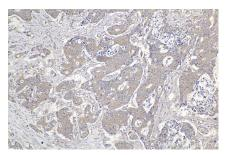
### **Storage Instructions**

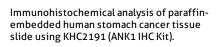
All the reagents are stored at 2-8°C. The kit is stable for 6 months from the date of receipt.

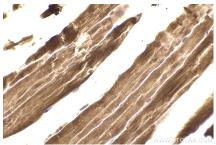
#### Background

Ankyrin-1 (ANK1) is also named as Ankyrin-R and Erythrocyte ankyrin. The stability and shape of the erythrocyte membrane is provided by the ankyrin-1 complex. ANK1 can attache integral membrane proteins to cytoskeletal elements. And it binds to the erythrocyte membrane protein band 4.2, to Na-K ATPase, to the lymphocyte membrane protein GP85, and to the cytoskeletal proteins fodrin, tubulin, vimentin and desmin.

## Selected Validation Data







Immunohistochemical analysis of paraffinembedded mouse skeletal muscle tissue slide using KHC2191 (ANK1 IHC Kit).