

For Research Use Only

IHCeasy CDS2 Ready-To-Use IHC Kit

Catalog Number: KHC2146

General Information

Sample type: FFPE tissue Cited sample type: Reactivity: Human, Mouse, Rat Cited Reactivity: Assay type: Immunohistochemistry Primary antibody type: Rabbit Polyclonal Secondary antibody type: Polymer-HRP-Goat anti-Rabbit

Kit Component

Component	Size	Concentration
Antigen Retrieval Buffer	100 mL	50×
Washing Buffer	100 mL ×2	20×
Blocking Buffer	5 mL	RTU
Primary Antibody	5 mL	RTU
Secondary Antibody	5 mL	RTU
Chromogen Component A	0.2 mL	RTU
Chromogen Component B	4 mL	RTU
Signal Enhancer	5 mL	RTU
Counter Staining Reagent	5 mL	RTU
Mounting Media	5 mL	RTU
Control Slide	1 slide (Optional)	FFPE
Datasheet	1 Сору	
Manual	1 Сору	

Storage Instructions

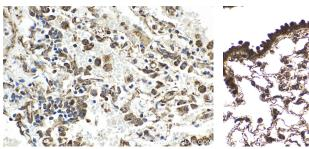
All the reagents are stored at 2-8°C. The kit is stable for 6 months from the date of receipt.

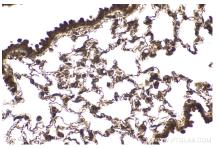
Synonyms

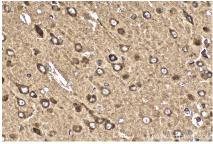
CDP DAG synthase 2, CDP DG synthase 2, CDP diacylglycerol synthase 2, CDP diglyceride synthase 2, CDS 2, CDS2, FLJ38111

For technical support and original validation data for this product please contact: T: 4006900926 E: Proteintech-CN@ptglab.com W: ptgcn.com This product is exclusively available under Proteintech Group brand and is not available to purchase from any other manufacturer.

Selected Validation Data







Immunohistochemical analysis of paraffinembedded human lung tissue slide using KHC2146 (CDS2 IHC Kit).

Immunohistochemical analysis of paraffinembedded mouse lung tissue slide using KHC2146 (CDS2 IHC Kit).

Immunohistochemical analysis of paraffinembedded mouse brain tissue slide using KHC2146 (CDS2 IHC Kit).



Immunohistochemical analysis of paraffinembedded rat lung tissue slide using KHC2146 (CDS2 IHC Kit).