



## IHCeasy PSMD3 Ready-To-Use IHC Kit

Catalog Number: KHC2075

**General Information** 

Sample type: FFPE tissue Cited sample type: Reactivity: Human, Mouse, Rat Cited Reactivity: Assay type: Immunohistochemistry Primary antibody type: Rabbit Polyclonal

Secondary antibody type: Polymer-HRP-Goat anti-Rabbit

## Kit Component

Antigen Retrieval Buffer 100 mL	50×
Washing Buffer 100 mL × 2	20×
Blocking Buffer 5 mL	RTU
Primary Antibody 5 mL	RTU
Secondary Antibody 5 mL	RTU
Chromogen Component A 0.2 mL	RTU
Chromogen Component B 4 mL	RTU
Signal Enhancer 5 mL	RTU
Counter Staining Reagent 5 mL	RTU
Mounting Media 5 mL	RTU
Control Slide 1 slide (Optional)	FFPE
Datasheet 1 Copy	
Manual 1 Copy	

**Storage Instructions** 

All the reagents are stored at 2-8°C. The kit is stable for 6 months from the date of receipt.

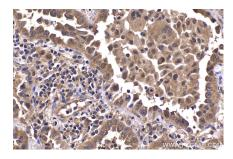
Background

PSMD3, encoding proteasome (prosome, macropain) 26S subunit, non-ATPase 3, a member of the 26S proteasome family. PSMD3 is expressed in most of the tissues according to the RNA-Seq database. It has been reported that PSMD3 genotypes are associated with white blood cell (WBC) and neutrophil counts and have interactions with dietary fatty acids and carbohydrates on glucose-related traits.

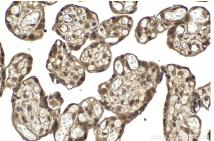
**Synonyms** 

TSTA2, S3, RPN3, P58, 26S proteasome non-ATPase regulatory subunit 3

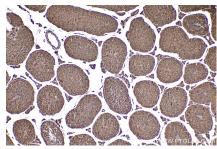
## Selected Validation Data



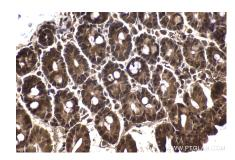
Immunohistochemical analysis of paraffinembedded human lung cancer tissue slide using KHC2075 (PSMD3 IHC Kit).



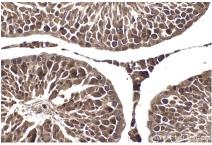
Immunohistochemical analysis of paraffinembedded human placenta tissue slide using KHC2075 (PSMD3 IHC Kit).



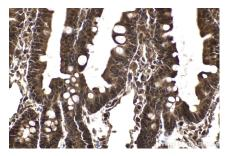
Immunohistochemical analysis of paraffinembedded mouse testis tissue slide using KHC2075 (PSMD3 IHC Kit).



Immunohistochemical analysis of paraffinembedded mouse intestine tissue slide using KHC2075 (PSMD3 IHC Kit).



Immunohistochemical analysis of paraffinembedded rat testis tissue slide using KHC2075 (PSMD3 IHC Kit).



Immunohistochemical analysis of paraffinembedded rat small intestine tissue slide using KHC2075 (PSMD3 IHC Kit).