



IHCeasy Cyclin C Ready-To-Use IHC Kit

Catalog Number: KHC1562

General Information

Sample type: FFPE tissue Cited sample type: Reactivity: Human, Mouse, Rat Cited Reactivity: Assay type: Immunohistochemistry Primary antibody type: Mouse Monoclonal

Secondary antibody type: Polymer-HRP-Goat anti-Mouse

Kit Component

Component	Size	Concentration
Antigen Retrieval Buffer	100 mL	50×
Washing Buffer	100 mL ×2	20×
Blocking Buffer	5 mL	RTU
Primary Antibody	5 mL	RTU
Secondary Antibody	5 mL	RTU
Chromogen Component A	0.2 mL	RTU
Chromogen Component B	4 mL	RTU
Signal Enhancer	5 mL	RTU
Counter Staining Reagent	5 mL	RTU
Mounting Media	5 mL	RTU
Control Slide	1 slide (Optional)	FFPE
Datasheet	1 Copy	
Manual	1 Copy	

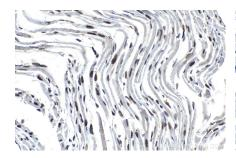
Storage Instructions

All the reagents are stored at 2-8°C. The kit is stable for 6 months from the date of receipt.

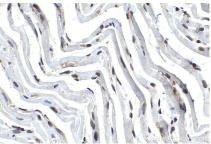
Synonyms

CCNC, CycC, cyclin C, hSRB11, SRB11 homolog

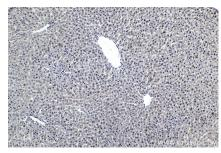
Selected Validation Data



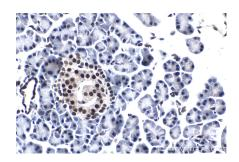
Immunohistochemical analysis of paraffinembedded mouse heart tissue slide using KHC1562 (Cyclin C IHC Kit).



Immunohistochemical analysis of paraffinembedded rat heart tissue slide using KHC1562 (Cyclin C IHC Kit).



Immunohistochemical analysis of paraffinembedded rat liver tissue slide using KHC1562 (Cyclin C IHC Kit).



Immunohistochemical analysis of paraffinembedded rat pancreas tissue slide using KHC1562 (Cyclin C IHC Kit).