



IHCeasy SF1 Ready-To-Use IHC Kit

Catalog Number: KHC1438

General Information

Sample type: FFPE tissue Cited sample type: Reactivity: Human, Mouse, Rat Cited Reactivity: Assay type: Immunohistochemistry Primary antibody type: Rabbit Polyclonal

Secondary antibody type: Polymer-HRP-Goat anti-Rabbit

Kit Component

Component	Size	Concentration
Antigen Retrieval Buffer	100 mL	50×
Washing Buffer	100 mL ×2	20×
Blocking Buffer	5 mL	RTU
Primary Antibody	5 mL	RTU
Secondary Antibody	5 mL	RTU
Chromogen Component A	0.2 mL	RTU
Chromogen Component B	4 mL	RTU
Signal Enhancer	5 mL	RTU
Counter Staining Reagent	5 mL	RTU
Mounting Media	5 mL	RTU
Control Slide	1 slide (Optional)	FFPE
Datasheet	1 Copy	
Manual	1 Copy	

Storage Instructions

All the reagents are stored at 2-8°C. The kit is stable for 6 months from the date of receipt.

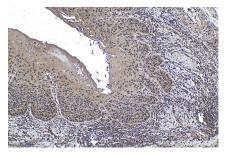
Background

SF1 is a nuclear pre-mRNA splicing factor, it specifically recognizes the intron branch point sequence at the 3' splice site, together with the large subunit of U2 auxiliary factor (U2AF), and is required for the early stages of spliceosome assembly. It also plays a role in nuclear pre-mRNA retention and transcriptional repression.

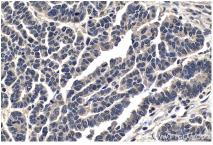
Synonyms

BBP, D11S636, mBBP, SF1, splicing factor 1, Transcription factor ZFM1, ZFM1, Zinc finger gene in MEN1 locus, Zinc finger protein 162, ZNF162

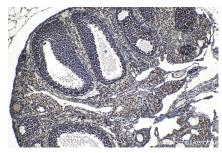
Selected Validation Data



Immunohistochemical analysis of paraffinembedded human oesophagus cancer tissue slide using KHC1438 (SF1 IHC Kit).



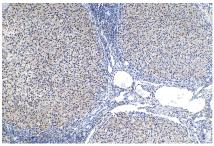
Immunohistochemical analysis of paraffinembedded human ovary tumor tissue slide using KHC1438 (SF1 IHC Kit).



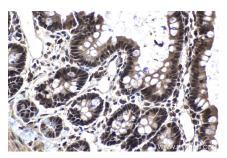
Immunohistochemical analysis of paraffinembedded mouse ovary tissue slide using KHC1438 (SF1 IHC Kit).



Immunohistochemical analysis of paraffinembedded mouse small intestine tissue slide using KHC1438 (SF1 IHC Kit).



Immunohistochemical analysis of paraffinembedded rat ovary tissue slide using KHC1438 (SF1 IHC Kit).



Immunohistochemical analysis of paraffinembedded rat small intestine tissue slide using KHC1438 (SF1 IHC Kit).