For Research Use Only

FlexAble FITC Plus Antibody Labeling Kit for Mouse IgG1



Catalog Number: KFA028

Product Information

Product name	FlexAble FITC Plus Antibody Labeling Kit for Mouse IgG1
Assay type	Antibody labeling
Tested applications	FC
Species Reactivity	Mouse IgG1
Antibody amount per labeling reaction	0.5 μg antibody
Conjugate	FITC Plus
Excitation / Emission maxima wavelengths	495 nm / 524 nm

Kit Components

Component	10 rxns	50 rxns	4×50 rxns
FITC Plus FlexLinker for Mouse IgG1	10 µL	50 μL	4×50 μ L
FlexQuencher for Mouse IgG1	20 μ L	100 μ L	4×100 μ L
FlexBuffer	100 μ L	500 μL	4×500 μ L

包装规格

Storage Condition FAQ

10/50/4x 50 reactions

Store for 1 year at -20°C or for 6 months at +4°C upon receipt. Avoid exposure to light.

Q: What are the FlexLinker, FlexQuencher and FlexBuffer?

A: The FlexLinker is a small polypeptide to which dyes are covalently conjugated that can label unconjugated primary antibodies. The FlexQuencher is an Fc-containing fragment that neutralizes the excess FlexLinker. The FlexBuffer is a PBS-based buffer.

Q: What is the largest quantity I can label?

A: With a standard kit size (50 reactions), you can label 25 µg of one antibody or up to 50 different antibodies. You can easily scale up the antibody amount per labeling approach.

Q: What is the lowest concentration of my primary antibody that I can use?

A: Our protocol uses 0.5 μg of primary antibody in 7 μL , which ends up at 0.07 mg/mL. If the concentration of your antibody is lower, you can also use a larger volume than 7 μL .

Q: Can I label primary antibodies stored in BSA, glycerol, Tris buffer and/or preservatives?

A: Yes, FlexAble Antibody Labeling Kits have been validated with carriers and amine buffers. Neither BSA nor amine buffers, in any chosen concentration, interfere with the labeling. 50% glycerol as well as preservatives like sodium azide are also compatible with the kit.

Q: How many different primary antibodies can I label with one kit?

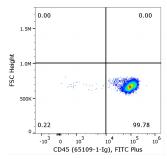
A: You can label up to 50 different antibodies with our FlexAble 50 rxn Kit, and up to 10 antibodies with our FlexAble 10 rxn Kit.

Q: Will I observe cross-reactivity/leaking when I use two FlexAble-labeled antibodies from the same species during multiplexing?

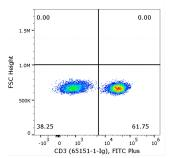
A: FlexAble labels primary antibodies with a high affinity FlexLinker. Dissociation of FlexLinker from one antibody and association to another antibody is rare. If you observe leaking, we recommend adding more FlexQuencher to remove unbound FlexLinker, or you can try sequential staining of the labeled antibodies.

More FAOs

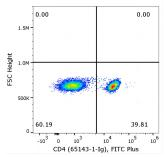
Validation Data



Flow cytometry of PBMC. 1X10^6 human peripheral blood mononuclear cells (PBMCs) were stained with anti-human CD45 antibody (clone HI30, 65109-1-Ig) labeled with FlexAble FITC Plus Kit (KFA028).



Flow cytometry of PBMC. 1X10^6 human peripheral blood mononuclear cells (PBMCs) were stained with anti-human CD3 antibody (clone UCHT1, 65151-1-Ig) labeled with FlexAble FITC Plus Kit (KFA028).



Flow cytometry of PBMC. 1X10^6 human peripheral blood mononuclear cells (PBMCs) were stained with anti-human CD4 antibody (clone RPA-T4, 65143-1-Ig) labeled with FlexAble FITC Plus Kit (KFA028).