For Research Use Only

CoraLite®594 Anti-Mouse CEACAM1/CD66a Rabbit Recombinant Antibody



Catalog Number: CL594-98185

Basic Information

Catalog Number: GenBank Accession Number:
CL594-98185 GeneID (NCBI):
Concentration: 26365
100ug, 500 ug/ml UNIPROT ID:
Source: P31809-1
Rabbit Full Name:

Isotype: carcinoembryonic antigen-related IgG cell adhesion molecule 1

Immunogen Catalog Number: Calculated MW: EG1423 57 kDa

Applications

Tested Applications:

FC

Species Specificity:

mouse

Purification Method: Protein A purification

CloneNo.: 241856H5

Excitation/Emission maxima

wavelengths: 588 nm / 604 nm

Background Information

CEACAM1, also known as CD66a or BGP (biliary glycoprotein), is a member of the cacinoembryonic antigen (CEA) family which belongs to the immunoglobulin superfamily of cell adhesion molecules (PMID: 16919437). CEACAMs play major roles in cell-cell and cell-ECM adhesion and have been implicated in the control of cell proliferation, angiogenesis, and tissue remodeling (PMID: 23021083). CEACAM1 is a transmembrane glycoprotein that is expressed on epithelial, endothelial, and immune cells (PMID: 30314283). CEACAM1 has been demonstrated to play a role in morphogenesis, apoptosis, angiogenesis, cell proliferation, cell motility, fibrosis, and immunity (PMID: 31604530).


Storage


Storage:

Store at 2-8°C. Avoid exposure to light. Stable for one year after shipment. Storage Buffer.

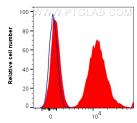
PBS with 0.09% sodium azide, pH7.3

Selected Validation Data





1x10^6 mouse splenocytes were surface stained with APC Anti-Mouse CD45R (B220) (RA3-6B2) (APC-65139, Clone: RA3-6B2) and 0.25 ug CoraLite® 594 Anti-Mouse CEACAM1/CD66a Rabbit RecAb (CL594-98185, Clone: 241856H5) or CoraLite® 594 Rabbit I gG Isotype Control RecAb (CL594-98136, Clone: 240953C9) . Cells were incubated with FC Receptor Block prior to staining. Cells were not fixed.



CL594-98185(CFACAM1/CD66a) FCD-

1x10^6 mouse splenocytes were surface stained with 0.25 ug CoraLite®594 Anti-Mouse CEACAM1/CD66a Rabbit RecAb (CL594-98185, Clone: 241856H5) (red), or CoraLite®594 Rabbit IgG Isotype Control RecAb (CL594-98136, Clone: 240953C9) (blue).Cells were incubated with FC Receptor Block prior to staining. Cells were not fixed.