For Research Use Only

CoraLite®594-conjugated Calbindin- proteintech D28k Polyclonal antibody



Catalog Number: CL594-14479

Featured Product

Basic Information

Catalog Number: CL594-14479

Size:

1000 µg/ml Source: Rabbit Isotype:

Immunogen Catalog Number: AG5861

Calculated MW: 30 kDa

P05937

BC006478

GeneID (NCBI):

UNIPROT ID:

Full Name:

calbindin 1, 28kDa

GenBank Accession Number:

Purification Method:

Antigen affinity purification

Recommended Dilutions: IF-P 1:50-1:500

Excitation/Emission maxima

wavelengths: 588 nm / 604 nm

Applications

Tested Applications:

IF-P

Species Specificity: human, mouse, rat

Positive Controls:

IF-P: human kidney tissue, mouse cerebellum tissue

Background Information

Calbindin-D28 k is a member of the calcium-binding protein superfamily that includes calmodulin and troponin C. It is a member of the calcium-binding protein superfamily that includes calmodulin and troponin C. It is a member of the calcium-binding protein superfamily that includes calmodulin and troponin C. It is a member of the calcium-binding protein superfamily that includes calmodulin and troponin C. It is a member of the calcium-binding protein superfamily that includes calmodulin and troponin C. It is a member of the calcium-binding protein superfamily that includes calmodulin and troponin C. It is a member of the calcium-binding protein superfamily that includes calmodulin and troponin C. It is a member of the calcium-binding protein superfamily that includes calmodulin and troponin C. It is a member of the calcium-binding protein superfamily that includes calmodulin and troponin calcium-binding protein superfamily that includes calcium-binding protein superfamily calcium-binding calcium-binding protein superfamily calcium-binding protein sis a cytosolic calcium binding protein highly expressed in the distal tubule, intestines, central nervous system, primary murine osteoblast cells and in several other organs. It plays an important role in the intracellular calcium homeostasis, its strong buffering capacity prevents cytotoxic effect of high concentration of free calcium in kidney, brain, pancreas, and intestine.

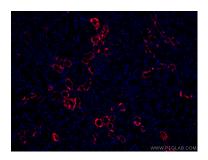
Storage

Store at -20°C. Avoid exposure to light. Stable for one year after shipment.

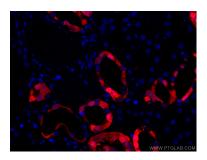
PBS with 50% Glycerol, 0.05% Proclin300, 0.5% BSA, pH 7.3.

Aliquoting is unnecessary for -20°C storage

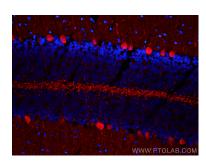
Selected Validation Data



Immunofluorescent analysis of (4% PFA) fixed human kidney tissue using Coralite®594 Calbindin-D28k antibody (CL594-14479) at dilution of 1:200.



Immunofluorescent analysis of (4% PFA) fixed human kidney tissue using Coralite®594 Calbindin-D28k antibody (CL594-14479) at dilution of 1:200.



Immunofluorescent analysis of (4% PFA) fixed mouse cerebellum tissue using CoraLite® 594 Calbindin-D28k antibody (CL594-14479) at dilution of 1:200.