For Research Use Only

CoraLite® Plus 488 Anti-Mouse CD68 Rabbit Recombinant Antibody

Catalog Number: CL488-98029



Basic Information

Catalog Number:

CL488-98029

Size:

100ug, 500 μg/ml

Source: Rabbit

Isotype:

GenBank Accession Number: NM 001291058.1

NM_001291058.1 GeneID (NCBI): 12514

UNIPROT ID: P31996-1

Full Name: CD68 antigen

Calculated MW: 35 kDa Purification Method:

Protein A purification

CloneNo.: 230504G5

Excitation/Emission maxima

wavelengths: 493 nm / 522 nm

Applications

Tested Applications:

FC (Intra)

Species Specificity:

mouse

Background Information

Mouse CD68 (also known as macrosialin) is a type I transmembrane glycoprotein that is highly and specifically expressed by mouse tissue macrophages, and to a lesser extent by dendritic cells. It belongs to the lysosomal/endosomal-associated membrane glycoprotein (LAMP) family and primarily localizes to lysosomes and endosomes with a smaller fraction circulating to the cell surface. CD68 is also a member of the scavenger receptor family. It may play a role in phagocytic activities of tissue macrophages.

Storage


Storage:


Store at 2-8°C. Avoid exposure to light. Stable for one year after shipment.

Storage Buffer:


PBS with 0.09% sodium azide.

Selected Validation Data





1x10^6 mouse peritoneal macrophages were intracellularly stained with APC Anti-Mouse CD11b and 0.25 ug Coralite® Plus 488 Anti-Mouse CD68 Rabbit Recombinant Antibody (CL488-98029, Clone:230504G5), or Isotype Control. Cells were fixed with 4% PFA and permeabilized with Flow Cytometry Perm Buffer (PF00011-C).



1x10^6 mouse peritoneal macrophages were intracellularly stained with 0.25 ug Coralite® Plus 488 Anti-Mouse CD68 Rabbit Recombinant Antibody (CL488-98029, Clone:230504G5)(red), or Isotype Control(blue). Cells were fixed with 4% PFA and permeabilized with Flow Cytometry Perm Buffer (PF00011-C).