For Research Use Only

CoraLite® Plus 488-conjugated ICAM-1/CD54 Monoclonal antibody

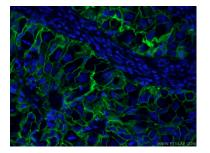


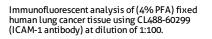
Catalog Number:CL488-60299 Featured Product

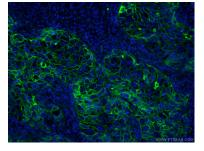
Basic Information	Catalog Number: CL488-60299	GenBank Accession Number: BC015969	Purification Method: Protein A purification
	Size: 1000 ug/ml	Genel D (NCBI): 3383	CloneNo.: 2F9A8
	Source: Mouse	ENSEMBL Gene ID: ENSG00000090339	Recommended Dilutions: IF-P 1:50-1:500
	Isotype: IgG2b Immunogen Catalog Number: AG8309	UNIPROT ID: P05362 Full Name: intercellular adhesion molecule 1	Excitation/Emission maxima wavelengths: 493 nm / 522 nm sion molecule 1
		Observed MW: 85-95 kDa	
		Applications	
IF-P Species Specificity: human			
Background Information	ICAM-1 (CD54) is a 90-kDa transmembrane glycoprotein of the immunoglobulin superfamily and is critical for the firm attachment and transmigration of leukocytes out of blood vessels and into tissues (PMID: 19307690). ICAM-1 is expressed by several cell types, typically on endothelial cells and cells of the immune system, and its expression can be up-regulated by various stimuli, including TNF- α , INF- γ , IL-1 and thrombin (PMID: 3086451; 9694714; 15979056). It is a ligand for LFA-1 and Mac-1, serves as a receptor for rhinovirus, and is one of several receptors used by Plasmodium falciparum (PMID: 2566624; 2538244; 2475784).		
Storage	Storage: Store at -20°C. Avoid exposure to light. Stable for one year after shipment. Storage Buffer: PBS with 50% Glycerol, 0.05% Proclin300, 0.5% BSA, pH 7.3. Aliquoting is unnecessary for -20°C storage		

This product is exclusively available under Proteintech Group brand and is not available to purchase from any other manufacturer.

Selected Validation Data







Immunofluorescent analysis of (4% PFA) fixed human lung cancer tissue using CL488-60299 (ICAM-1 antibody) at dilution of 1:100.