## For Research Use Only

## CoraLite® Plus 488-conjugated HSP70 Polyclonal antibody



Catalog Number: CL488-10995

**Basic Information** 

Catalog Number: GenBank Accession Number:

 CL488-10995
 BC009322

 Size:
 GeneID (NCBI):

 1000 μ g/ml
 3303

 Source:
 UNIPROT ID:

Rabbit PODMV8
Isotype: Full Name:

IgG heat shock 70kDa protein 1A

Immunogen Catalog Number: Calculated MW: AG1446 70 kDa

Observed MW: 66-70 kDa Purification Method:

Antigen affinity purification Recommended Dilutions: IF/ICC 1:50-1:500

Excitation/Emission maxima wavelengths:

493 nm / 522 nm

**Applications** 

Tested Applications: IF/ICC, FC (Intra) Species Specificity:

human, mouse, rat

Positive Controls: IF/ICC : HeLa cells,

Background Information

HSPA1A , collectively known as HSP70 (also referred to HSP72), is a stress-inducible member of heat-shock protein 70 (HSP70) proteins which are highly conserved chaperons implicated in protein folding, protein refolding, protein transport, and protein targeting. Encoded by two closely linked, intronless and stress-inducible genes, HSPA1A and HSPA1B differ by only two amino acids and are believed to be fully interchangeable proteins. HSPA1A is a cytosol/nuclear protein able to translocate between cytoplasm and nucleus. Generally, HSPA1A is thought to be expressed in unstressed normal cells at low or undetectable levels. Expression of HSPA1A protein can be highly activated by various stressful stimuli. Significant up-regulation of HSPA1A has been found in various tumors. Recently it has been reported that HSPA1A can be constitutively expressed in selected cell types. HSP70 is a useful marker for exosome. This antibody well recognized the endogenous HSP70 protein in multiple cell lines. (21373891)

Storage

Storage:

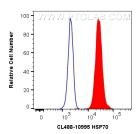
Store at -20°C. Avoid exposure to light. Stable for one year after shipment.

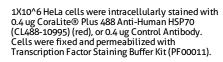
Storage Buffer:

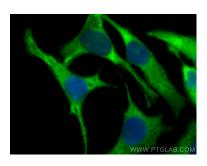
PBS with 50% Glycerol, 0.05% Proclin300, 0.5% BSA, pH 7.3.

Aliquoting is unnecessary for -20°C storage

## Selected Validation Data







Immunofluorescent analysis of (-20°C Ethanol) fixed HeLa cells using CoraLite® Plus 488 HSP70 antibody (CL488-10995) at dilution of 1:200.