For Research Use Only

Anti-Human FGFR2/CD332 Rabbit Recombinant Antibody, PBS Only

Catalog Number: 98244-1-PBS



Basic Information

Catalog Number: 98244-1-PBS

GenBank Accession Number: NM_000141.4

Purification Method: Protein A purfication

Size:

GeneID (NCBI):

Rabbit

2263

CloneNo.: 241383D11

1mg, 2 mg/ml Source:

UNIPROT ID: P21802

Full Name:

Isotype:

fibroblast growth factor receptor 2

Calculated MW:

92kd

Applications

Tested Applications:

Species Specificity:

human

Background Information

FGFR2 (Fibroblast growth factor receptor 2), also known as CD332, is a tyrosine-protein kinase that acts as a cellsurface receptor for fibroblast growth factors and plays an essential role in the regulation of cell proliferation, differentiation, migration, and apoptosis. Ligand binding leads to the activation of several signaling pathways, such as RAS, MAPK1/ERK2, MAPK3/ERK1, and the MAP Kinase signaling pathway, as well as the AKT1 signaling pathway. Mutations in the gene of FGFR2 are associated with Crouzon syndrome, Pfeiffer syndrome, Craniosynostosis, Apert syndrome, Jackson-Weiss syndrome, Beare-Stevenson cutis gyrata syndrome, Saethre-Chotzen syndrome, and syndromic craniosynostosis.

Storage


Storage:


Store at -80°C.


The product is shipped with ice packs. Upon receipt, store it immediately at -80°C


Storage Buffer: PBS Only

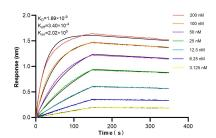
Selected Validation Data











1x10^6 HEK-293T cells or FGFR2/CD332 transfected HEK-293T cells were surface stained with 0.25 ug Anti-Human FGFR2/CD332 Rabbit Recombinant Antibody (98244-1-RR, Clone: 241383D11) and Multi-rAb CoraLite ® Plus 647-Goat Anti-Rabbit Recombinant Secondary Antibody (H+L) (RGAR005). Cells were not fixed. This data was developed using the same antibody clone with 98244-1-PBS in a different storage buffer formulation.

1x10^6 HEK-293T cells (left) or FGFR2/CD332 transfected HEK-293T cells (right) were surface stained with 0.25 ug Anti-Human FGFR2/CD332 Rabbit Recombinant Antibody (98244-1-RR, Clone:241383D11) (red) or Rabbit IgG Isotype Control Recombinant Antibody (98136-1-RR, Clone: 240953C9) (blue), and Multi-rAb CoraLite ® Plus 647-Goat Anti-Rabbit Recombinant Secondary Antibody (H+L) (RGAR005). Cells were not fixed. This data was developed using the

Biolayer interferometry (BLI) kinetic assays of 98244-1-RR against Human FGFR2/CD332 were performed. The affinity constant is 1.69 nM.