For Research Use Only

## Anti-Mouse CD84 Rabbit Recombinant Antibody

proteintech®
Antibodies | ELISA kits | Proteins
www.ptglab.com

**Purification Method:** 

Protein A purfication

CloneNo.:

240903B8

Catalog Number: 98076-1-RR

**Basic Information** 

Catalog Number:

98076-1-RR

Size: 100ug, 1000 ug/ml

Source: Rabbit

Isotype:

GenBank Accession Number:

GeneID (NCBI):

12523

UNIPROT ID: Q18PI6-1 Full Name:

CD84 antigen
Calculated MW:

37 kDa

Applications

**Tested Applications:** 

FC

Species Specificity:

mouse

**Background Information** 

CD84, also known as SLAMF5, is a member of the CD2 subfamily of the immunoglobulin receptor superfamily (PMID: 9310491). CD84 is a single-chain type-I glycoprotein composed of two extracellular Ig-like domains, a hydrophobic transmembrane region, and a cytoplasmic domain. It is broadly expressed on almost all leukocyte subsets. CD84 functions as a homophilic adhesion molecule, whose signaling can activate or inhibit leukocyte function depending on the cell type and its stage of activation or differentiation (PMID: 30522694).

Storage


Storage

Store at 2 - 8°C. Stable for one year after shipment.

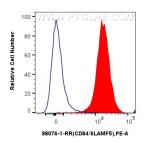
Storage Buffer:

PBS with 0.09% sodium azide, pH 7.3.

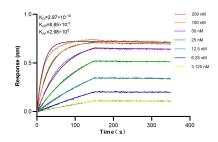
## **Selected Validation Data**



1x10^6 mouse splenocytes were surface stained with 0.25 ug Anti-Mouse CD84/SLAMF5 Rabbit Recombinant Antibody (98076-1-RR, Clone:240903B8) and PE-Conjugated AffiniPure Goat Anti-Rabbit 1gG (H+L), or Isotype Control. Cells were then stained with CoraLite® Plus 647 Anti-Mouse CD4. Cells were not fixed.



1x10^6 mouse splenocytes were surface stained with 0.25 ug Anti-Mouse CD84/SLAMF5 Rabbit Recombinant Antibody (98076-1-RR, Clone:240903B8) and PE-Conjugated Affini Pure Goat Anti-Rabbit 1gG(H+L)(red), or Isotype Control(blue). Cells were not fixed.



Biolayer interferometry (BLI) kinetic assays of 98076-1-RR against Mouse CD84/SLAMF5 were performed. The affinity constant is 0.297 nM.