## For Research Use Only

## CD74 Recombinant antibody

Catalog Number:85802-2-RR



**Basic Information** 

**Applications** 

Catalog Number: 85802-2-RR Concentration:

1000 μg/ml 16149 Source: Rabbit P04441-1 Full Name: Isotype:

Immunogen Catalog Number:

EG2716

**Tested Applications:** IHC, ELISA

Species Specificity: mouse

Note-IHC: suggested antigen retrieval with TE buffer pH 9.0; (\*) Alternatively, antigen retrieval may be performed with citrate

buffer pH 6.0

GenBank Accession Number:

NM\_001042605.1 GeneID (NCBI):

**UNIPROT ID:** 

Protein A purification CloneNo.: 250109B11

**Purification Method:** 

Recommended Dilutions:

IHC: 1:2000-1:8000

Calculated MW:

CD74 antigen (invariant polypeptide of major histocompatibility complex,

class II antigen-associated)

**Positive Controls:** 

32 kDa

IHC: mouse spleen tissue,

## **Background Information**

CD74, also known as MHC class II invariant chain Ii or HLA-DR-associated invariant chain, is a non-polymorphic type II transmembrane glycoprotein. CD74 is mainly distributed in B cells, monocytes, Langerhans cells, dendritic cells and thymic epithelial cells, and is also expressed in epithelial cells. CD74 plays a key role in MHC class II antigen  $processing \ and \ also \ serves \ as \ a \ cell \ surface \ receptor \ for \ the \ macrophage \ cytokine \ MIF. \ CD74 \ plays \ an \ important \ role$ in cardiovascular diseases such as atherosclerosis, ischemic heart disease, and myocardial hypertrophy. (PMID: 15475450; PMID: 27752708; PMID: 38992165; PMID: 36712241).

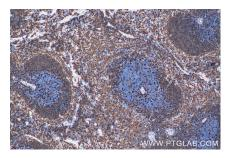
Storage

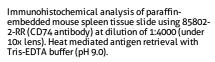
Store at -20°C. Stable for one year after shipment.

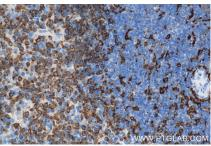
PBS with 0.02% sodium azide and 50% glycerol, pH7.3

Aliquoting is unnecessary for -20°C storage

## Selected Validation Data







Immunohistochemical analysis of paraffinembedded mouse spleen tissue slide using 85802-2-RR (CD74 antibody) at dilution of 1:4000 (under 40x lens). Heat mediated antigen retrieval with Tris-EDTA buffer (pH 9.0).