For Research Use Only

SHMT1 Recombinant antibody, PBS Only Catalog Number:85758-5-PBS



Basic Information

Catalog Number: 85758-5-PBS Concentration: 1000 µ g/ml Source: Rabbit Isotype: IgG Immunogen Catalog Number: AG31269 GenBank Accession Number: BC038598 GeneID (NCBI): 6470 UNIPROT ID: P34896 Full Name: serine hydroxymethyltransferase 1 (soluble) Calculated MW: 483 aa, 53 kDa Observed MW: 45-53 kDa Purification Method: Protein A purification CloneNo.: 243008E2

Applications

Tested Applications: WB, IF/ICC, Indirect ELISA Species Specificity: human, mouse, rat

Background Information

Storage


Storage: Store at -80°C. The product is shipped with ice packs. Up


The product is shipped with ice packs. Upon receipt, store it immediately at -80°C Storage Buffer: PBS only, pH7.3

For technical support and original validation data for this product please contact:T: 4006900926E: Proteintech-CN@ptglab.comW: ptgcn.com

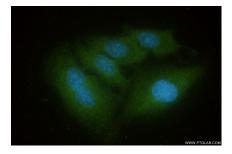
This product is exclusively available under Proteintech Group brand and is not available to purchase from any other manufacturer.

Selected Validation Data





Various lysates were subjected to SDS PAGE followed by western blot with 85758-5-RR (SHMT1 antibody) at dilution of 1:10000 incubated at room temperature for 1.5 hours. This data was developed using the same antibody clone with 85758-5-PBS in a different storage buffer formulation. Various lysates were subjected to SDS PAGE followed by western blot with 85758-5-RR (SHMT1 antibody) at dilution of 1:10000 incubated at room temperature for 1.5 hours. This data was developed using the same antibody clone with 85758-5-PBS in a different storage buffer formulation.



Immunofluorescent analysis of (-20°C Ethanol) fixed HepG2 cells using SHMT1 antibody (85758-5-RR, Clone: 243008E2) at dilution of 1:400 and CoraLite® 488-Conjugated Goat Anti-Rabbit IgG(H+L) (SA00013-2). This data was developed using the same antibody clone with 85758-5-PBS in a different storage buffer formulation.