For Research Use Only

PEX1 Recombinant antibody, PBS Only

Catalog Number:85429-4-PBS



Purification Method:

CloneNo.:

242994F11

Protein A purification

Basic Information

Catalog Number: 85429-4-PBS

Concentration: 1000 µg/ml

BC035575 GenelD (NCBI): 5189

GenBank Accession Number:

Source: UNIPROT ID:
Rabbit 043933
Isotype: Full Name:

IgG peroxisomal biogenesis factor 1

Immunogen Catalog Number: Calculated MW: AG4623 1283 aa, 143 kDa

Observed MW: 143 kDa

Applications

Tested Applications: WB, Indirect ELISA Species Specificity: human, mouse

Background Information

Peroxin (PEX) proteins generate and maintain peroxisomes. The peroxin-1 (PEX1) ATPase facilitates the recycling of the peroxisome matrix protein receptor PEX5 and is the most commonly affected peroxin in human peroxisome biogenesis disorders (PMID: 28600347). PEX1 and PEX6 are the only members of the AAA family (for ATPases associated with diverse cellular) activities implicated in peroxisome biogenesis and are closely related to p97, which functions in endoplasmic reticulum-associated protein degradation to retrotranslocate endoplasmic reticulum proteins to the cytosol (PMID: 9695811; 11740563).

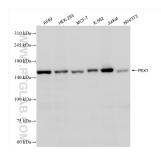
Storage

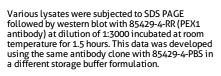
Storage: Store at -80°C.

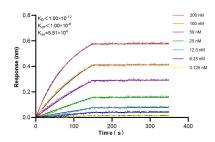
The product is shipped with ice packs. Upon receipt, store it immediately at -80°C Storage Buffer.

PBS Only

Selected Validation Data







Biolayer interferometry (BLI) kinetic assays of 85429-4-RR against Human PEX1 were performed. The affinity constant is below 1 pM.