## For Research Use Only

# Plakophilin 1 Recombinant antibody, PBS Only (Capture)

Catalog Number:85217-1-PBS



#### **Basic Information**

Catalog Number: 85217-1-PBS Concentration: 1 mg/ml Source: Rabbit Isotype: IgG Immunogen Catalog Number: AG18153 GenBank Accession Number: BC114571 GeneID (NCBI): 5317 UNIPROT ID: Q13835 Full Name: plakophilin 1 (ectodermal dysplasia/skin fragility syndrome) Calculated MW: 747 aa, 83 kDa Purification Method: Protein A purification CloneNo.: 242834C12

# **Applications**

Tested Applications: Cytometric bead array, Sandwich ELISA, Indirect ELISA, Sample test Species Specificity: human

### **Background Information**


Storage

Storage: Store at -80°C. The product is shipped with ice packs. Upon receipt, store it immediately at -80°C Storage Buffer: PBS only, pH7.3

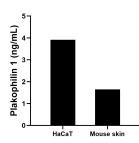
For technical support and original validation data for this product please contact:T: 4006900926E: Proteintech-CN@ptglab.comW: ptgcn.com

This product is exclusively available under Proteintech Group brand and is not available to purchase from any other manufacturer.

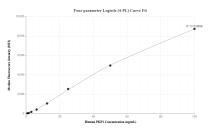
# Selected Validation Data




Sandwich ELISA standard curve of MP01918-1, Human Plakophilin 1 Recombinant Matched Antibody Pair - PBS only. 85217-1-PBS was coated to a plate as the capture antibody and incubated with serial dilutions of standard Ag18153. 85217-2-PBS was HRP conjugated as the detection antibody. Range: 39.1-2500 pg/mL



The mean Plakophilin 1 concentration was determined to be 3.9 ng/mL in HaCaT cell extract based on a 1.0 mg/mL extract load and 1.7 ng/mL in mouse skin tissue extract based on a 0.9 mg/mL extract load.



Cytometric bead array standard curve of MP01918-2, PKP1/Plakophilin 1 Recombinant Matched Antibody Pair, PBS Only. Capture antibody: 85217-1-PBS. Detection antibody: 85217-3-PBS. Standard: Ag18153. Range: 0.781-100 ng/mL



Cytometric bead array standard curve of MP01918-1, PKP1/Plakophilin 1 Recombinant Matched Antibody Pair, PBS Only. Capture antibody: 85217-1-PBS. Detection antibody: 85217-2-PBS. Standard: Ag18153. Range: 0.781-100 ng/mL