For Research Use Only

ACOX2 Recombinant antibody, PBS Only (Detector)

Catalog Number:85136-1-PBS



Basic Information

Catalog Number: 85136-1-PBS Concentration: 1 mg/ml Source: Rabbit Isotype: IgG Immunogen Catalog Number: AG11778 GenBank Accession Number: BC047700 GeneID (NCBI): 8309 UNIPROT ID: Q99424 Full Name: acyl-Coenzyme A oxidase 2, branched chain Calculated MW: 681 aa, 77 kDa Observed MW: 70 kDa

Purification Method: Protein A purification CloneNo.: 242752C7

Applications

Tested Applications: WB, Cytometric bead array, Indirect ELISA Species Specificity: human, mouse, rat

Background Information


Storage

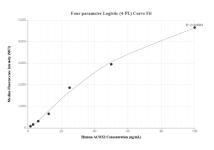
Storage: Store at -80°C. The product is shipped with ice packs. Upon receipt, store it immediately at -80°C Storage Buffer: PBS Only

For technical support and original validation data for this product please contact:T: 4006900926E: Proteintech-CN@ptglab.comW: ptgcn.com

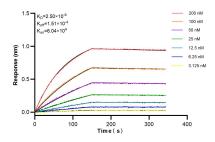
This product is exclusively available under Proteintech Group brand and is not available to purchase from any other manufacturer.

Selected Validation Data





Cytometric bead array standard curve of MP01838-1, ACOX2 Recombinant Matched Antibody Pair, PBS Only. Capture antibody: 85136-2-PBS. Detection antibody: 85136-1-PBS. Standard: Ag11778. Range: 1.563-100 ng/mL



Biolayer interferometry (BLL) kinetic assays of 85136-1-RR against Human ACOX2 were performed. The affinity constant is 2.50 nM.

mouse liver tissue were subjected to SDS PAGE followed by western blot with 85136-1-RR (ACOX2 antibody) at dilution of 1:5000 incubated at room temperature for 1.5 hours. This data was developed using the same antibody clone with 85136-1-PBS in a different storage buffer formulation.