For Research Use Only

Mouse M-CSF R/CD115 Recombinant antibody, PBS Only (Detector)

Catalog Number:84919-2-PBS



Basic Information

Catalog Number:

GenBank Accession Number:

Purification Method:

84919-2-PBS

NM_001037859.2 GeneID (NCBI): Protein A purification

Size: 1 mg/ml

12978

CloneNo.: 242213D2

1 mg/ml Source: Rabbit

UNIPROT ID: P09581

P09581 Full Name:

Isotype: IgG

colony stimulating factor 1 receptor

Calculated MW: 109 kDa

Applications

Tested Applications:

Cytometric bead array, Sandwich ELISA, Indirect ELISA,

Sample test

Species Specificity:

mouse

Background Information

Storage


Storage:

Store at -80°C.

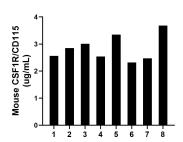
The product is shipped with ice packs. Upon receipt, store it immediately at -80°C

Storage Buffer: PBS Only

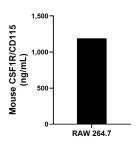
Selected Validation Data



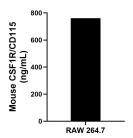
Sandwich ELISA standard curve of MP01676-2, Mouse CSF1R/CD115 Recombinant Matched Antibody Pair - PBS only. 84919-1-PBS was coated to a plate as the capture antibody and incubated with serial dilutions of standard Eg1816. 84919-2-PBS was HRP conjugated as the detection antibody. Range: 78.1-5000 pg/mL




Serum of eight mice was measured. The CSF1R/CD115 concentration of detected samples was determined to be 2.9 ug/mL with a range of 2.3-3.7 ug/mL




RAW 264.7were cultured in DMEM supplemented with 10% fetal bovine serum, 2.5 mM L-glutamine, 100 U/mL penicillin, and 100 $\,^{\mu}$ g/mL streptomycin sulfate. An aliquot of the cell culture supernate was removed, assayed for mouse CSF1R/CD115, and measured 1,189.8 pg/mL



The mean CSF1R/CD115 concentration was determined to be 760.8 ng/mL in RAW 264.7 cell extract based on a 7.5 mg/mL extract load.



Cytometric bead array standard curve of MP01676-2, MOUSE CSF1R/CD115 Recombinant Matched Antibody Pair, PBS Only. Capture antibody: 84919-1-PBS. Detection antibody: 84919-2-PBS. Standard: Eg1816. Range: 0.625-80 ng/mL



Cytometric bead array standard curve of MP01676-1, MOUSE CSF1R/CD115 Recombinant Matched Antibody Pair, PBS Only. Capture antibody: 84919-3-PBS. Detection antibody: 84919-2-PBS. Standard: Eg1816. Range: 0.625-80 ng/mL