For Research Use Only

PER1 Recombinant antibody, PBS Only (Capture)



Catalog Number:84730-1-PBS

Basic Information

84730-1-PBS Concentration: 1 mg/ml Source: Rabbit Isotype: IgG Immunogen Catalog Number: AG4249

Catalog Number:

GenBank Accession Number: BC028207 GeneID (NCBI): 5187 UNIPROT ID: 015534 Full Name: period homolog 1 (Drosophila) Calculated MW: 1290 aa, 136 kDa Purification Method: Protein A purification CloneNo.: 242096A4

Applications

Tested Applications: Cytometric bead array, Sandwich ELISA, Indirect ELISA, Sample test Species Specificity: human

Background Information


Storage

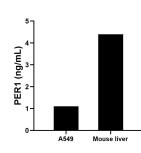
Storage: Store at -80°C. The product is shipped with ice packs. Upon receipt, store it immediately at -80°C Storage Buffer: PBS only, pH7.3

For technical support and original validation data for this product please contact:T: 4006900926E: Proteintech-CN@ptglab.comW: ptgcn.com

This product is exclusively available under Proteintech Group brand and is not available to purchase from any other manufacturer.


Selected Validation Data





Sandwich ELISA standard curve of MP01530-1, Human PER1 Recombinant Matched Antibody Pair -PBS only. 84730-1-PBS was coated to a plate as the capture antibody and incubated with serial dilutions of standard Ag4249. 84730-3-PBS was HRP conjugated as the detection antibody. Range: 156-5000 pg/mL

The mean PER1 concentration was determined to be 1.1 ng/mL in A549 cell extract based on a 2.3 mg/mL extract load and 4.4 ng/mL in mouse liver tissue extract based on a 3.7 mg/mL extract load.



Cytometric bead array standard curve of MP01530-1, PER1 Recombinant Matched Antibody Pair, PBS Only. Capture antibody: 84730-1-PBS. Detection antibody: 84730-3-PBS. Standard: Ag4249. Range: 0.313-40 ng/mL