For Research Use Only

## ARNT/HIF-1 beta Recombinant antibody, PBS Only (Capture/Detector)

Catalog Number:84650-2-PBS



**Basic Information** 

Catalog Number:

GenBank Accession Number:

Purification Method: Protein A purification

84650-2-PBS

BC060838 GeneID (NCBI):

**UNIPROT ID:** 

CloneNo.:

Size: 1 mg/ml

Isotype:

405

P27540

242111E3

Source: Rabbit

Full Name:

IgG aryl hydrocarbon receptor nuclear

Immunogen Catalog Number:

translocator

G5507

Calculated MW: 416 aa, 46 kDa, 87 kDa

**Applications** 

**Tested Applications:** 

Cytometric bead array, Sandwich ELISA, Indirect ELISA,

Sample test

Species Specificity:

human

## **Background Information**

Storage


Storage:

Store at -80°C.

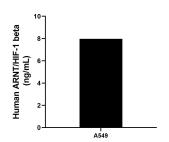
The product is shipped with ice packs. Upon receipt, store it immediately at -80°C

Storage Buffer: PBS Only

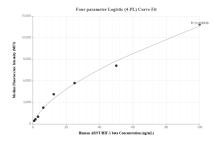
## **Selected Validation Data**



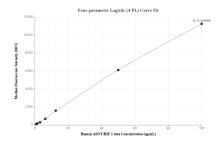
Sandwich ELISA standard curve of MP01470-1, Human ARNT/HIF-1 beta Recombinant Matched Antibody Pair - PBS only. 84650-1-PBS was coated to a plate as the capture antibody and incubated with serial dilutions of standard Ag5507. 84650-2-PBS was HRP conjugated as the detection antibody. Range: 0.156-10 ng/mL



The mean ARNT/HIF-1 beta concentration was determined to be 7.97 ng/mL in A549 cell extract based on a 2.7 mg/mL extract load.



Cytometric bead array standard curve of MP01470-1,ARNT/HIF-1 beta Recombinant Matched Antibody Pair, PBS Only. Capture antibody: 84650-1-PBS. Detection antibody: 84650-2-PBS. Standard: Ag5507. Range: 0.781-100 ng/mL



Cytometric bead array standard curve of MP01470-2, ARNT/HIF-1 beta Recombinant Matched Antibody Pair, PBS Only. Capture antibody: 84650-2-PBS. Detection antibody: 84650-3-PBS. Standard: Ag5507. Range: 0.781-100 ng/mL