For Research Use Only

PPM2C Recombinant antibody, PBS Only (Capture)

Size:

Catalog Number:84612-1-PBS



Purification Method:

Protein A purification

CloneNo.:

242090A6

Basic Information

Catalog Number: GenBank Accession Number: 84612-1-PBS BC047619

BC047619 GeneID (NCBI):

 1 mg/ml
 54704

 Source:
 UNIPROT ID:

 Rabbit
 O9P011

Source: UNIPROTIE
Rabbit Q9P0J1
Isotype: Full Name:

IgG protein phosphatase 2C, magnesiumdependent, catalytic subunit

AG15453 Calculated MW:

537 aa, 61 kDa

Applications

Tested Applications:

Cytometric bead array, Indirect ELISA

Species Specificity:

human

Background Information

Storage

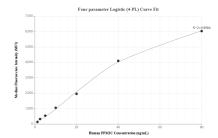
Storage:

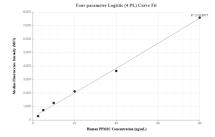
Store at -80°C.

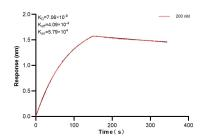
The product is shipped with ice packs. Upon receipt, store it immediately at -80°C

Storage Buffer: PBS Only

Selected Validation Data







Cytometric bead array standard curve of MP01450-1, PPM2C Recombinant Matched Antibody Pair, PBS Only. Capture antibody: 84612-1-PBS. Detection antibody: 84612-2-PBS. Standard: Ag15453. Range: 1.25-80 ng/mL

Cytometric bead array standard curve of MP01450-2, PPM2C Recombinant Matched Antibody Pair, PBS Only. Capture antibody: 84612-1-PBS. Detection antibody: 84612-3-PBS. Standard: Ag15453. Range: 2.5-80 ng/mL

Biolayer interferometry (BLL) kinetic assay of 84612-1-PBS against Human PPM2C was performed. The affinity constant is 7.06 nM.