For Research Use Only

FTSJ3 Recombinant antibody, PBS Only

Catalog Number:84311-6-PBS




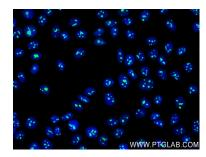
Basic Information	Catalog Number: 84311-6-PBS	GenBank Accession Number: BC036710	Purification Method: Protein A purfication
	Size: 1 mg/ml	GenelD (NCBI): 117246	CloneNo.: 241507F2
	Source: Rabbit	UNIPROT ID: Q8IY81	
	Isotype: IgG	Full Name: FtsJ homolog 3 (E. coli)	
	Immunogen Catalog Number: AG9835	Calculated MW: 847 aa, 97 kDa	
		Observed MW: 120-130 kDa	
Applications	Tested Applications: WB, IF/ICC, Indirect ELISA		
	Species Specificity: human		
Background Information	FTSJ3 is an RNA 2'-O-methyltransferase recruited by HIV to avoid innate immune sensing.		
Storage	Storage: Store at -80°C. The product is shipped with ice packs. Upon receipt, store it immediately at -80°C Storage Buffer: PBS Only		

For technical support and original validation data for this product please contact:T: 4006900926E: Proteintech-CN@ptglab.comW: ptgcn.com

This product is exclusively available under Proteintech Group brand and is not available to purchase from any other manufacturer.

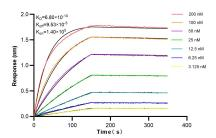
Selected Validation Data





Various lysates were subjected to SDS PAGE followed by western blot with 84311-6-RR (FTSJ3 antibody) at dilution of 1:10000 incubated at room temperature for 1.5 hours. This data was developed using the same antibody clone with 84311-6-PBS in a different storage buffer formulation.

Immunofluorescent analysis of (4% PFA) fixed MCF-7 cells using FTSJ3 antibody (84311-6-RR, Clone: 241507F2) at dilution of 1:400 and CoraLite® 488-Conjugated Goat Anti-Rabbit IgG(H+L) (SA00013-2). This data was developed using the same antibody clone with 84311-6-PBS in a different storage buffer formulation.



Biolayer interferometry (BLI) kinetic assays of 84311-6-RR against Human FTSJ3 were performed. The affinity constant is 0.68 nM.