For Research Use Only

Carbonic Anhydrase IX/CA9 Recombinant antibody, PBS Only (Capture)



Purification Method:

Protein A purification

CloneNo.:

241573G5

Catalog Number:84233-3-PBS

Basic Information Catalog Number:

84233-3-PBS

Size: GeneID (NCBI): 1 mg/ml 768

Source: UNIPROT ID: Rabbit Q16790
Isotype: Full Name:

IgG carbonic anhydrase IX
Immunogen Catalog Number: Calculated MW:
AG36941 459 aa, 50 kDa

Applications Tested Applications:

Cytometric bead array, Sandwich ELISA, Indirect ELISA,

Sample test
Species Specificity:

human

Background Information

Storage

Storage:

Store at -80°C.


The product is shipped with ice packs. Upon receipt, store it immediately at -80°C

GenBank Accession Number:

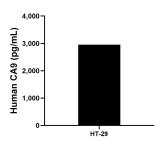
BC014950

Storage Buffer: PBS Only

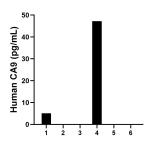
Selected Validation Data



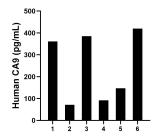
Sandwich ELISA standard curve of MP01136-1, Human CA9 Recombinant Matched Antibody Pair-PBS only. 84233-3-PBS was coated to a plate as the capture antibody and incubated with serial dilutions of standard Ag36941. 84233-5-PBS was HRP conjugated as the detection antibody. Range: 15.6-1000 pg/mL



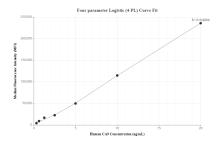
HT-29 were cultured in DMEM supplemented with 10% fetal bovine serum, 2.5 mM L-glutamine, 100 U/mL penicillin, and 100 μ g/mL streptomycin sulfate. An aliquot of the cell culture supernate was removed, assayed for human CA9, and measured 2,951.1 pg/mL.



Urine of six individual healthy human donors was measured. Five measured less than the lowest human CA9 standard, 15.6 pg/mL. One sample read 47.2 pg/mL



Serum of six individual healthy human donors was measured. The CA9 concentration of detected samples was determined to be 246.1 pg/mL with a range of 71.5-420.1 pg/mL



Cytometric bead array standard curve of MP01136-1, CA9 Recombinant Matched Antibody Pair, PBS Only. Capture antibody: 84233-3-PBS. Detection antibody: 84233-5-PBS. Standard: Ag36941. Range: 0.313-20 ng/mL