For Research Use Only

HNRNPAB Recombinant antibody

Catalog Number:84207-1-RR

Featured Product



Basic Information

Catalog Number: 84207-1-RR

Size: 1000 $\,\mu$ g/ml Source: Rabbit Isotype:

Immunogen Catalog Number:

AG35010

Tested Applications:

WB, IF/ICC, FC (Intra), ELISA

Species Specificity:

GenBank Accession Number:

BC036708 GeneID (NCBI): 3182

UNIPROT ID: Q99729 Full Name:

> heterogeneous nuclear ribonucleoprotein A/B

Calculated MW: 36 kDa Observed MW:

36-42 kDa

Positive Controls:

WB: Jurkat cells, HeLa cells, HepG2 cells, HEK-293T

Purification Method:

Protein A purification

Recommended Dilutions:

WB 1:5000-1:50000 IF/ICC 1:200-1:800

CloneNo.:

241462B1

cells, K-562 cells IF/ICC: HeLa cells,

Background Information

Heterogeneous nuclear ribonucleoprotein AB (HNRNPAB) is a member of the hnRNP family involved in multiple forms of transcriptional control. It plays an important role in normal biological processes and tumor development and progression. HNRNPAB acts as a direct transcriptional target of c-Myc and promotes G1/S cell cycle progression and cell proliferation via CDK4(PMID: 36657708).

Storage

Applications

Storage:


Store at -20°C. Stable for one year after shipment.

Storage Buffer:

PBS with 0.02% sodium azide and 50% glycerol pH 7.3.

Aliquoting is unnecessary for -20°C storage

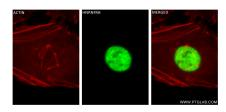
Selected Validation Data



Various lysates were subjected to SDS PAGE followed by western blot with 84207-1-RR (HNRNPAB antibody) at dilution of 1:10000 incubated at room temperature for 1.5 hours.



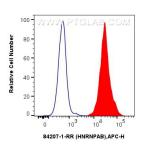
WB result of HNRNPAB antibody (84207-1-RR; 1:8000; incubated at room temperature for 1.5 hours) with sh-Control and sh-HNRNPAB transfected



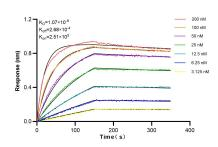
Immunofluorescent analysis of (4% PFA) fixed HeLa cells using HNRNPAB antibody (84207-1-RR, Clone: 241462B1) at dilution of 1:400 and CoraLite® 488-Conjugated Goat Anti-Rabbit IgG(H+L) (SA00013-2), CL594-Phalloidin (red).



Immunofluorescent analysis of (4% PFA) fixed HeLa cells using HNRNPAB antibody (84207-1-RR, Clone: 241462B1) at dilution of 1:500 and CoraLite®594-Conjugated Goat Anti-Rabbit IgG(H+L) (SA00013-4), CL488-Phalloidin (green).



1x10^6 Jurkat cells were intracellularly stained with 0.25 ug HNRNPAB Recombinant antibody (84207-1-RR, Clone:241462B1) and APC-Conjugated Goat Anti-Rabbit IgG(H+L)(red), or 0.25 ug Isotype Control (blue). Cells were fixed and permeabilized with True-Nuclear Transcription Factor Buffer Set.



Biolayer interferometry (BLI) kinetic assays of 84207-1-RR against Human HNRNPAB were performed. The affinity constant is 1.07 nM.