For Research Use Only

MERTK Recombinant antibody, PBS Only (Capture/Detector)

Catalog Number:84156-1-PBS



Basic Information

Catalog Number: GenBank Accession Number: 84156-1-PBS BC114918

GenBank Accession Number: Purification Method: BC114918 Protein A purification

 Size:
 GeneID (NCBI):
 CloneNo.:

 1 mg/ml
 10461
 241252B7

Source: UNIPROT ID:
Rabbit Q12866
Isotype: Full Name:

IgG c-mer proto-oncogene tyrosine kinase

Immunogen Catalog Number:Calculated MW:AG27540999 aa, 110 kDa

Applications

Tested Applications:

Cytometric bead array, Sandwich ELISA, Indirect ELISA,

Sample test
Species Specificity:

human

Background Information

Storage


Storage:

Store at -80°C.

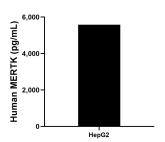
The product is shipped with ice packs. Upon receipt, store it immediately at -80°C

Storage Buffer: PBS Only

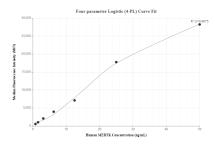
Selected Validation Data



Sandwich ELISA standard curve of MP01061-2, Human MERTK Recombinant Matched Antibody Pair - PBS only. 84156-2-PBS was coated to a plate as the capture antibody and incubated with serial dilutions of standard Ag27540. 84156-1-PBS was HRP conjugated as the detection antibody. Range: 78.1-5000 pg/mL



The mean MERTK concentration was determined to be 5,583.9 pg/mL in HepG2 cell extract based on a 2.3 mg/mL extract load.



Cytometric bead array standard curve of MP01061-1, MERTK Recombinant Matched Antibody Pair, PBS Only. Capture antibody: 84156-1-PBS. Detection antibody: 84156-2-PBS. Standard: Ag27540. Range: 0.781-50 ng/mL