For Research Use Only

Mouse CD98/SLC3A2 Recombinant antibody, PBS Only (Detector)

Catalog Number:84040-4-PBS



Basic Information

Catalog Number: 84040-4-PBS Concentration: 1 mg/ml Source: Rabbit Isotype: IgG Immunogen Catalog Number: EG1374 GenBank Accession Number: NM_008577.4 GeneID (NCBI): 17254 UNIPROT ID: P10852-1 Full Name: solute carrier family 3 (activators of dibasic and neutral amino acid transport), member 2 Calculated MW: 58 kDa Purification Method: Protein A purification CloneNo.: 241247F2

Applications

Tested Applications: Cytometric bead array, Sandwich ELISA, Indirect ELISA, Sample test Species Specificity: mouse

Background Information


Storage

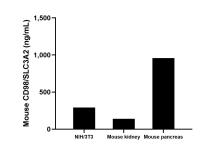
Storage: Store at -80°C. The product is shipped with ice packs. Upon receipt, store it immediately at -80°C Storage Buffer: PBS only, pH7.3

For technical support and original validation data for this product please contact:T: 4006900926E: Proteintech-CN@ptglab.comW: ptgcn.com

This product is exclusively available under Proteintech Group brand and is not available to purchase from any other manufacturer.


Selected Validation Data





Sandwich ELISA standard curve of MP00969-1, Mouse CD98/SLC3A2 Recombinant Matched Antibody Pair - PBS only. 84040-2-PBS was coated to a plate as the capture antibody and incubated with serial dilutions of standard Eg1374. 84040-4-PBS was HRP conjugated as the detection antibody. Range: 78.1-5000 pg/mL

The mean CD98/SLC3A2 concentration was determined to be 291.1 ng/mL in NIH/3T3 cell extract based on a 4.0 mg/mL extract load, 140.2 ng/mL in mouse kidney tissue extract based on a 3.1 mg/mL extract load and 958.6 ng/mL in mouse pancreas tissue extract based on a 2.3 mg/mL extract load.



Cytometric bead array standard curve of MP00969-1, MOUSE CD98/SLC3A2 Recombinant Matched Antibody Pair, PBS Only. Capture antibody: 84040-2-PBS. Detection antibody: 84040-4-PBS. Standard: Eg1374. Range: 0.625-40 ng/mL.