IRAK3 Recombinant antibody, PBS Only (Capture/Detector)

Antibodies | ELISA kits | Proteins Uni-rAb www.ptglab.com

Catalog Number:83876-4-PBS

Basic Information

83876-4-PBS Concentration: 1 mg/ml Source: Rabbit Isotype: IgG Immunogen Catalog Number: AG4959

Catalog Number:

GenBank Accession Number: BC057800 GeneID (NCBI): 11213 UNIPROT ID: Q9Y616 Full Name: interleukin-1 receptor-associated kinase 3 Calculated MW: 68 kDa Purification Method: Protein A purification CloneNo.: 240975D3

Applications

Tested Applications: Cytometric bead array, Sandwich ELISA, Indirect ELISA, Sample test Species Specificity: human

Background Information


Storage

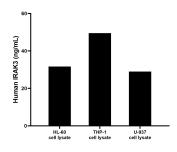
Storage: Store at -80°C. The product is shipped with ice packs. Upon receipt, store it immediately at -80°C Storage Buffer: PBS Only

For technical support and original validation data for this product please contact:T: 4006900926E: Proteintech-CN@ptglab.comW: ptgcn.com

This product is exclusively available under Proteintech Group brand and is not available to purchase from any other manufacturer.


Selected Validation Data





Sandwich ELISA standard curve of MP00849-4, Human IRAK3 Recombinant Matched Antibody Pair - PBS only. 83876-3-PBS was coated to a plate as the capture antibody and incubated with serial dilutions of standard Ag4959. 83876-4-PBS was HRP conjugated as the detection antibody. Range: 0.781-50 ng/mL

HL-60, THP-1 and U-937 cell lysates were measured. The human IRAK3 concentration of detected samples was determined to be 31.67 ng/mL (based on a 4.3 mg/mL extract load) in HL-60 cell lysate, 49.51 ng/mL (based on a 4.0 mg/mL extract load) in THP-1 cell lysate and 29.02 ng/mL (based on a 5.4 mg/mL extract load) in U-937 cell lysate.



Cytometric bead array standard curve of MP00849-1, IRAK3 Recombinant Matched Antibody Pair, PBS Only. Capture antibody: 83876-4-PBS. Detection antibody: 83876-3-PBS. Standard: Ag4959. Range: 0.625-80 ng/mL