## For Research Use Only

# IL-7Ra/CD127 Recombinant antibody, PBS Only (Capture)

Catalog Number:83723-3-PBS



## **Basic Information**

83723-3-PBS Size: 1 mg/ml Source: Rabbit

Isotype: IgG

Catalog Number:

GenBank Accession Number: AAC83204.1 GeneID (NCBI): 3575 ENSEMBL Gene ID: ENSG0000168685 UNIPROT ID: P16871-1(I66T, V138I) Full Name: interleukin 7 receptor Calculated MW: 52 kDa Purification Method: Protein A purification CloneNo.: 240749C2

# Applications

Tested Applications: Cytometric bead array, Sandwich ELISA, Indirect ELISA, Sample test Species Specificity: human

## **Background Information**


#### Storage

Storage: Store at -80°C. The product is shipped with ice packs. Upon receipt, store it immediately at -80°C Storage Buffer: PBS Only

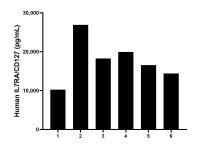
For technical support and original validation data for this product please contact:T: 4006900926E: Proteintech-CN@ptglab.comW: ptgcn.com

This product is exclusively available under Proteintech Group brand and is not available to purchase from any other manufacturer.

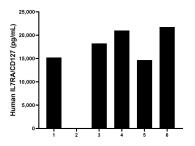
## Selected Validation Data



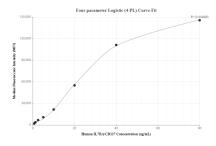
Sandwich ELISA standard curve of MP00704-3, Human IL-7Ra/CD127 Recombinant Matched Antibody Pair - PBS only. 83723-3-PBS was coated to a plate as the capture antibody and incubated with serial dilutions of standard Eg1279. 83723-2-PBS was HRP conjugated as the detection antibody. Range: 19.5-1250 pg/mL




Plasma of six humans was measured. The human IL-7Ra/CD127 concentration of detected samples was determined to be 17,709.98 pg/mL with a range of 10,229.95 - 26,911.57 pg/mL



Serum of six humans was measured. The human IL-7Ra/CD127 concentration of detected samples was determined to be 18,168.16 pg/mL with a range of 14,661.52 - 21,740.24 pg/mL

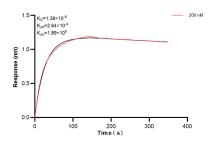


Cytometric bead array standard curve of MP00704-2, IL-7Ra/CD127 Recombinant Matched Antibody Pair, PBS Only. Capture antibody: 83723-3-PBS. Detection antibody: 83723-1-PBS. Standard: Eg1279. Range: 0.625-80 ng/mL



eter Logistic (4-PL) Curve Fit

Cytometric bead array standard curve of MP00704-3, IL-7Ra/CD127 Recombinant Matched Antibody Pair, PBS Only. Capture antibody: 83723-3-PBS. Detection antibody: 83723-2-PBS. Standard: Eg1279. Range: 0.625-80 ng/mL



Biolayer interferometry (BLl) kinetic assay of 83723-3-PBS against Human IL-7Ra/CD127 was performed. The affinity constant is 1.39 nM.