For Research Use Only

BAP1 Recombinant antibody, PBS Only (Capture)

Catalog Number:83371-1-PBS



Basic Information

Catalog Number:

GenBank Accession Number:

Purification Method:

83371-1-PBS

BC001596 GeneID (NCBI): Protein A purification

Size: 1 mg/ml

8314

CloneNo.: 240349A7

Source: Rabbit

Isotype:

UNIPROT ID: Q92560

Full Name:

BRCA1 associated protein-1 (ubiquitin

Immunogen Catalog Number:

Calculated MW:

carboxy-terminal hydrolase)

AG34415

81-91 kDa

Applications

Tested Applications:

WB, Cytometric bead array, Indirect ELISA

Species Specificity:

human

Background Information

Storage

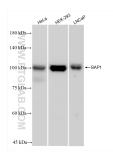
Storage:

Store at -80°C.

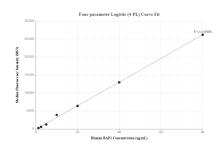
The product is shipped with ice packs. Upon receipt, store it immediately at -80°C

Storage Buffer: PBS Only

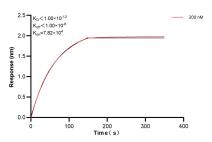
Selected Validation Data



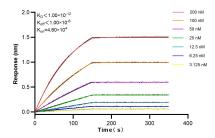
Various lysates were subjected to SDS PAGE followed by western blot with 83371-1-RR (BAP1 antibody) at dilution of 1:10000 incubated at room temperature for 1.5 hours. This data was developed using the same antibody clone with 83371-1-PBS in a different storage buffer formulation.



Cytometric bead array standard curve of MP00357-1, BAP1 Recombinant Matched Antibody Pair, PBS Only. Capture antibody: 83371-1-PBS. Detection antibody: 83371-2-PBS. Standard: Ag34415. Range: 1.25-80 ng/mL



Biolayer interferometry (BLI) kinetic assay of 83371-1-PBS against Human BAP1 was performed. The affinity constant is below 1 pM.



Biolayer interferometry (BLI) kinetic assays of 83371-1-RR against Human BAP1 were performed. The affinity constant is below 1 pM.