For Research Use Only

p38 MAPK Recombinant antibody, PBS Only (Capture)

Catalog Number:80821-5-PBS



Basic Information

Catalog Number:

GenBank Accession Number:

Purification Method:

80821-5-PBS

BC031574 GeneID (NCBI): Protein A purification

Size: 1 mg/ml

1432

CloneNo.: 240181E7

1 mg/ml Source:

UNIPROT ID:

Q16539 Full Name:

Rabbit Isotype:

mitogen-activated protein kinase 14

Immunogen Catalog Number:

Calculated MW:

AG5115

360 aa, 41 kDa

Applications

Tested Applications:

Cytometric bead array, Indirect ELISA

Species Specificity:

human

Background Information

Storage


Storage:


Store at -80°C.

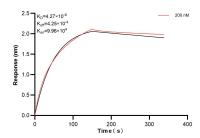
The product is shipped with ice packs. Upon receipt, store it immediately at -80°C $\,$

Storage Buffe PBS Only

Selected Validation Data







Cytometric bead array standard curve of MP00437-1, p38 MAPK Recombinant Matched Antibody Pair, PBS Only. Capture antibody: 80821-5-PBS. Detection antibody: 80821-6-PBS. Standard: Ag5115. Range: 1.56-100 ng/mL

Cytometric bead array standard curve of MP00437-2, p38 MAPK Recombinant Matched Antibody Pair, PBS Only. Capture antibody: 80821-5-PBS. Detection antibody: 80821-4-PBS. Standard: Ag5115. Range: 3.13-100 ng/mL

Biolayer interferometry (BLL) kinetic assay of 80821-5-PBS against Human p38 MAPK was performed. The affinity constant is 4.27 nM.