For Research Use Only

Arfaptin-1 Monoclonal antibody, PBS Only (Capture/Detector)



Purification Method:

CloneNo.:

2E3H3

Protein A Magarose purification

Catalog Number: 67461-3-PBS

Basic Information

Catalog Number: GenBank Accession Number:

67461-3-PBS BC103759

 Size:
 GeneID (NCBI):

 1 mg/ml
 27236

 Source:
 UNIPROT ID:

 Mouse
 P53367

IgG2a ADP-ribosylation factor interacting

Immunogen Catalog Number: protein 1

AG12097 Calculated MW:

373 aa, 42 kDa

Full Name:

Applications

Tested Applications:

Cytometric bead array, Indirect ELISA

Species Specificity:

human

Isotype:

Background Information

Storage


Storage:

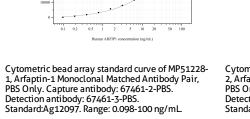
Store at -80°C.


The product is shipped with ice packs. Upon receipt, store it immediately at -80°C

Storage Buffer: PBS Only

Selected Validation Data







Cytometric bead array standard curve of MP51228-2, Arfaptin-1 Monoclonal Matched Antibody Pair, PBS Only. Capture antibody: 67461-3-PBS. Detection antibody: 67461-1-PBS. Standard:Ag12097. Range: 3.125-100 ng/mL.