For Research Use Only

FANCI Monoclonal antibody, PBS Only

Catalog Number:67304-1-PBS



Basic Information

Catalog Number:

GenBank Accession Number:

Purification Method:

67304-1-PBS

GeneID (NCBI):

Protein G purification

Size: 1mg/ml

55215 UNIPROT ID:

BC004277

CloneNo.: 1B10E6

Source: Mouse

Q9NVI1
Full Name:

Isotype: IgG1

Fanconi anemia, complementation

group l

AG15153

Calculated MW:

1328 aa, 149 kDa

Observed MW: 149 kDa, 142 kDa

Applications

Tested Applications:

WB, IHC, Indirect ELISA Species Specificity:

Immunogen Catalog Number:

human

Background Information

Storage

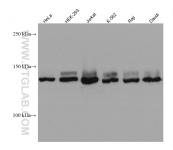
Storage:

Store at -80°C.

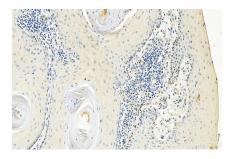
The product is shipped with ice packs. Upon receipt, store it immediately at -80°C

Storage Buffer: PBS Only

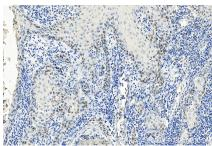
Selected Validation Data



Various lysates were subjected to SDS PAGE followed by western blot with 67304-1-lg (FANCI antibody) at dilution of 1:10000 incubated at room temperature for 1.5 hours. This data was developed using the same antibody clone with 67304-1-PBS in a different storage buffer formulation.



Immunohistochemical analysis of paraffinembedded skin cancer slide using 67304-1-lg (FANCI antibody) at dilution of 1:2000 (under 20x lens). Heat mediated antigen retrieval with Tris-EDTA buffer (pH 9.0). This data was developed using the same antibody clone with 67304-1-PBS in a different storage buffer formulation.



Immunohistochemical analysis of paraffinembedded skin cancer slide using 67304-1-lg (FANCI antibody) at dilution of 1:2000 (under 20x lens). Heat mediated antigen retrieval with Tris-EDTA buffer (pH 9.0). This data was developed using the same antibody clone with 67304-1-PBS in a different storage buffer formulation.