For Research Use Only

## HEXIM1 Monoclonal antibody, PBS Only

Catalog Number:66311-1-PBS



**Purification Method:** 

CloneNo.:

2C8A2

Thiophilic affinity chromatograph

**Basic Information** 

Catalog Number:

66311-1-PBS

Size:

1000 ug/ml Source:

Mouse Isotype: IgM

Immunogen Catalog Number:

immunogen Catalog Number:

AG8019

Observed MW: 54 kDa

Tested Applications: WB, Indirect ELISA

Species Specificity: human, mouse, rat

Applications

## Background Information

HEXIM1, also named CLP1, EDG1, HIS1 or MAQ1, is best known as the inhibitor of positive transcription elongation factor b, which regulates the transcription elongation of RNA polymerase II and controls 60-70% of mRNA synthesis. HEXIM1 regulates NF-kappa-B, ESR1, NR3C1 and CIITA-dependent transcriptional activity. Previous studies showed that HEXIM1 interacts with two key p53 regulators, nucleophosmin and HDM2, implying a possible connection between HEXIM1 and the p53 signaling pathway. The mainstream MW of this protein is 65-70 kDa and 54 kDa (PMID: 33627647, PMID: 20976203, PMID: 28254838).

GenBank Accession Number:

hexamethylene bis-acetamide

BC006460

10614

094992 Full Name:

inducible 1

Calculated MW: 41 kDa

GeneID (NCBI):

**UNIPROT ID:** 

Storage


Storage:

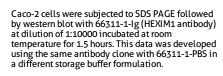
Store at -80°C.

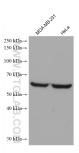
The product is shipped with ice packs. Upon receipt, store it immediately at -80°C  $\,$ 

Storage Buffer: PBS Only

## **Selected Validation Data**







Various lysates were subjected to SDS PAGE followed by western blot with 66311-1-1g (HEXIM1 antibody) at dilution of 1:10000 incubated at room temperature for 1.5 hours. This data was developed using the same antibody clone with 66311-1-PBS in a different storage buffer formulation.