For Research Use Only

NCALD Monoclonal antibody, PBS Only



Catalog Number: 66088-1-PBS

Basic Information

Catalog Number:

GenBank Accession Number:

Purification Method: Protein A purification

66088-1-PBS

BC036098 GeneID (NCBI):

CloneNo.:

6B4E10

1 mg/ml Source:

Size:

83988 UNIPROT ID: P61601

Mouse Isotype:

AG18760

Full Name: neurocalcin delta

IgG2a Immunogen Catalog Number:

Calculated MW:

193 aa, 22 kDa

Observed MW: 22 kDa

Applications

Tested Applications:

WB,Indirect ELISA,IHC,IF

Species Specificity:

human, mouse, pig, rat

Background Information

NCALD(Neurocalcin-delta) is a member of the EF-hand calcium-binding protein superfamily. It may be involved in the calcium-dependent regulation of rhodopsin phosphorylation. It is a high-affinity Ca2+ sensor (Kd of approx. 0.6 uM), which is most abundantly expressed in the Purkinje cells of the cerebellum (PMID:11964161). This antibody is specific to NCALD.

Storage

Storage:


Store at -80°C.

The product is shipped with ice packs. Upon receipt, store it immediately at -80°C

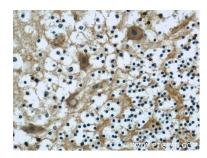
torage Buffe

PBS Only

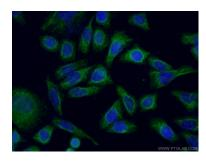
Selected Validation Data



Various lysates were subjected to SDS PAGE followed by western blot with 66088-1-lg (NCALD antibody) at dilution of 1:1600 incubated at room temperature for 1.5 hours. This data was developed using the same antibody clone with 66088-1-PBS in a different storage buffer formulation.



Immunohistochemical analysis of paraffinembedded human cerebellum using 66088-1-lg(NCALD antibody) at dilution of 1:50 (under 40x lens). This data was developed using the same antibody clone with 66088-1-PBS in a different storage buffer formulation.



Immunofluorescent analysis of (-20°C Ethanol) fixed HeLa cells using 66088-1-lg (NCALD antibody) at dilution of 1:50 and Alexa Fluor 488-Conjugated AffiniPure Goat Anti-Mouse IgG(H+L). This data was developed using the same antibody clone with 66088-1-PBS in a different storage buffer formulation