For Research Use Only

## MAPK11 Monoclonal antibody, PBS Only (Detector)

Concentration: 1 mg/ml

www.ptglab.com

**Purification Method:** 

Protein A purification

CloneNo.:

2D2A6

Catalog Number: 60913-3-PBS

**Basic Information** 

Catalog Number: GenBank Accession Number: 60913-3-PBS

BC027933

GeneID (NCBI): 5600

**UNIPROT ID:** Source: Q15759 Mouse Full Name: Isotype:

lgG2b mitogen-activated protein kinase 11

Immunogen Catalog Number: Calculated MW: AG11986 364 aa, 41 kDa

**Applications** 

**Tested Applications:** 

Cytometric bead array, Indirect ELISA, Sample test

Species Specificity:

human

## **Background Information**

Storage

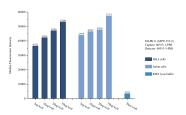
Storage:

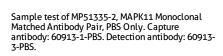
Store at -80°C.

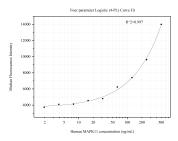
The product is shipped with ice packs. Upon receipt, store it immediately at -80°C

Storage Buffer: PBS only, pH7.3

## Selected Validation Data







Cytometric bead array standard curve of MP51335-2, MAP(11 Monoclonal Matched Antibody Pair, PBS Only. Capture antibody: 60913-1-PBS. Detection antibody: 60913-3-PBS. Standard:Ag11986. Range: 1.953-500 ng/mL