For Research Use Only

peptide YY Polyclonal antibody

Catalog Number:

24294-1-AP

Size:

Catalog Number:24294-1-AP 3 Publications



Purification Method:

Antigen affinity purification

Recommended Dilutions:

Basic Information

Applications

700 µg/ml	5697	IHC 1:20-1:200		
Source: Rabbit	UNIPROT ID: P10082			
Isotype: IgG	Full Name: peptide YY			
Immunogen Catalog Number: AG17939	Calculated MW: 97 aa, 11 kDa			
Tested Applications: IHC,ELISA		Positive Controls: IHC : human pancreas tissue, human colon tissue, human small intestine tissue		
Cited Applications: WB, IF, IHC				
Species Specificity: human				
Cited Species: human, mouse				
Note-IHC: suggested antigen retrieval with <u>TE buffer pH 9.0;</u> (*) Alternatively, antigen retrieval may be performed with <u>citrate</u> buffer pH 6.0				

buffer pH 6.0

Background Information

Notable Publications

Author	Pubmed ID	Journal	Application
Yinrui Guo	34568080	Front Cell Infect Microbiol	WB
Cecilia Villegas-Novoa	35758929	Anal Chem	IF
Fangyan Jing	36628274	Am J Cancer Res	WB,IHC,IF

GenBank Accession Number:

BC041057

GeneID (NCBI):

Storage

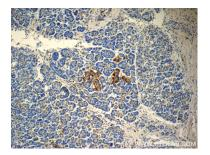
Storage:

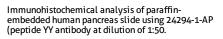
Store at -20°C. Stable for one year after shipment. Storage Buffer: PBS with 0.02% sodium azide and 50% glycerol pH 7.3. Aliquoting is unnecessary for -20°C storage

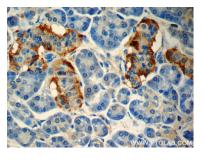
For technical support and original validation data for this product please contact:T: 4006900926E: Proteintech-CN@ptglab.comW: ptgcn.com

This product is exclusively available under Proteintech Group brand and is not available to purchase from any other manufacturer.

Selected Validation Data







Immunohistochemical analysis of paraffinembedded human pancreas slide using 24294-1-AP (peptide YY antibody at dilution of 1:50.