For Research Use Only

BCL9 Polyclonal antibody Catalog Number:22947-1-AP 3 Publications

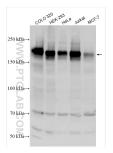


Basic Information	Catalog Number: 22947-1-AP	GenBank Accession Number: BC116451	Purification Method: Antigen affinity purification	
	Size:	GenelD (NCBI):	Recommended Dilutions:	
	850 ug/ml	607	WB 1:500-1:3000 IHC 1:20-1:200	
	Source: Rabbit	UNIPROT ID: 000512	IF/ICC 1:400-1:1600	
	Isotype: IgG	Full Name: B-cell CLL/lymphoma 9		
	Immunogen Catalog Number: AG19158	Calculated MW: 1426 aa, 149 kDa		
		Observed MW: 149 kDa		
Applications	Tested Applications:	Positive	Positive Controls: WB : COLO 320 cells, Jurkat cells, HEK-293 cells, HeLa cells, MCF-7 cells IHC : human liver cancer tissue, human colon cancer tissue IF/ICC : HeLa cells,	
	WB, IHC, IF/ICC, ELISA Cited Applications: WB, IHC, IF, IP			
	Species Specificity:			
	human Cited Species: human, mouse	IF/ICC :		
	Note-IHC: suggested antige TE buffer pH 9.0; (*) Altern retrieval may be performe buffer pH 6.0	natively, antigen		
Background Informatio		ute lymphoblastic leukemia. It may l s of 1q21. Its function is unknown. Th malignancies.	•	
		0		
	Author	Pubmed ID Journal	Application	
	Author		Application WB.IF.IP	
			WB,IF,IP	
Notable Publications	Author Zesen Shang	31073027 J Biol Chem	WB,IF,IP	

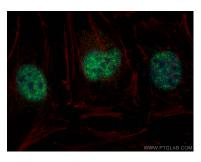
For technical support and original validation data for this product please contact: E: Proteintech-CN@ptglab.com T: 4006900926 W: ptgcn.com

This product is exclusively available under Proteintech Group brand and is not available to purchase from any other manufacturer.

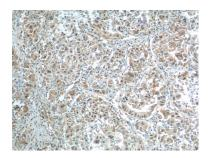
Selected Validation Data



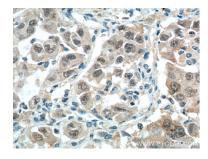
Various lysates were subjected to SDS PAGE followed by western blot with 22947-1-AP (BCL9 antibody) at dilution of 1:1500 incubated at room temperature for 1.5 hours.



Immunofluorescent analysis of (4% PFA) fixed HeLa cells using BCL9 antibody (22947-1-AP) at dilution of 1:800 and Multi-rAb CoraLite ® Plus 488-Goat Anti-Rabbit Recombinant Secondary Antibody (H+L) (RGAR002), CL594-phalloidin (red).



Immunohistochemical analysis of paraffinembedded human liver cancer tissue slide using 22947-1-AP (BCL9 Antibody) at dilution of 1:200 (under 10x lens).



Immunohistochemical analysis of paraffinembedded human liver cancer tissue slide using 22947-1-AP (BCL9 Antibody) at dilution of 1:200 (under 40x lens).