For Research Use Only

ABHD10 Polyclonal antibody

Catalog Number:22558-1-AP Featured Product



Purification Method:

WB 1:1000-1:6000

Antigen affinity purification

Recommended Dilutions:

Basic Information

Catalog Number: 22558-1-AP Concentration: 550 ug/ml

Source: Rabbit Isotype:

Immunogen Catalog Number:

AG18413

28 kDa

Tested Applications:

Species Specificity:

WB, ELISA

human

GenBank Accession Number:

BC014516 GeneID (NCBI): 55347

UNIPROT ID: Q9NUJ1 Full Name:

Calculated MW:

306 aa, 34 kDa Observed MW:

abhydrolase domain containing 10

Positive Controls:

WB: Y79 cells, HeLa cells

Background Information

ABHD10 is a mitochondrial protein that is a member of the APT family. It has 3 isoforms and regulates the Spalmitoylation status of the nucleophilic active site residue of peroxiredoxin-5 (PRDX5) (PMID: 31740833).

Storage

Applications

Storage:

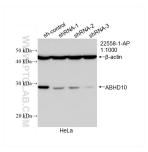
Store at -20°C. Stable for one year after shipment.

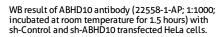
Storage Buffer:


PBS with 0.02% sodium azide and 50% glycerol pH 7.3.

Aliquoting is unnecessary for -20°C storage

Selected Validation Data







Y79 cells were subjected to SDS PAGE followed by western blot with 22558-1-AP (ABHD10 antibody) at dilution of 1:3000 incubated at room temperature for 1.5 hours.