For Research Use Only

# TACR3 Polyclonal antibody

Catalog Number:22334-1-AP



### **Basic Information**

Catalog Number: 22334-1-AP Size: 260 µ g/ml Source: Rabbit Isotype: IgG Immunogen Catalog Number: AG17808 GenBank Accession Number: BC122551 GeneID (NCBI): 6870 UNIPROT ID: P29371 Full Name: tachykinin receptor 3 Calculated MW: 465 aa, 52 kDa

Purification Method: Antigen affinity purification Recommended Dilutions: IHC 1:20-1:200

## Applications

Tested Applications: IHC,ELISA

Species Specificity: human, mouse

Note-IHC: suggested antigen retrieval with TE buffer pH 9.0; (\*) Alternatively, antigen retrieval may be performed with citrate buffer pH 6.0

#### Positive Controls:

IHC : human brain tissue, mouse brain tissue

## **Background Information**

## Storage

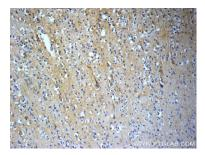
Storage:

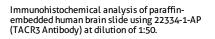
Store at -20°C. Stable for one year after shipment. Storage Buffer: PBS with 0.02% sodium azide and 50% glycerol pH 7.3. Aliquoting is unnecessary for -20°C storage

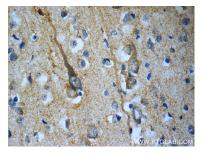
For technical support and original validation data for this product please contact:T: 4006900926E: Proteintech-CN@ptglab.comW: ptgcn.com

This product is exclusively available under Proteintech Group brand and is not available to purchase from any other manufacturer.

## Selected Validation Data







Immunohistochemical analysis of paraffinembedded human brain slide using 22334-1-AP (TACR3 Antibody) at dilution of 1:50.