For Research Use Only

Collagen Type II Polyclonal antibody

Catalog Number:15943-1-AP

58 Publications



Catalog Number: GenBank Accession Number: **Purification Method: Basic Information** 15943-1-AP BC007252 Antigen affinity purification GeneID (NCBI): Recommended Dilutions: Size: 190 µg/ml 1280 IHC 1:20-1:200 UNIPROT ID: Source: Rabbit P02458 Full Name: Isotype: lgG collagen, type II, alpha 1 Calculated MW: Immunogen Catalog Number: AG8416 134 kDa **Applications Tested Applications:** Positive Controls: IHC,ELISA IHC : human lung tissue, **Cited Applications:** IF, IHC **Species Specificity:** human **Cited Species:** human, rat, mouse, rabbit, pig Note-IHC: suggested antigen retrieval with TE buffer pH 9.0; (*) Alternatively, antigen retrieval may be performed with citrate buffer pH 6.0

Background Information

Notable Publications

Author	Pubmed ID	Journal	Application
Yongzhuang Ma	31512108	Inflammation	
Shengfeng Zhan	31478571	J Cell Physiol	
Yan Sun	36099329	Reproduction	IHC

Storage

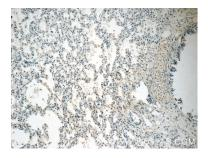
Storage:

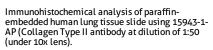
Store at -20°C. Stable for one year after shipment. Storage Buffer: PBS with 0.02% sodium azide and 50% glycerol pH 7.3. Aliquoting is unnecessary for -20°C storage

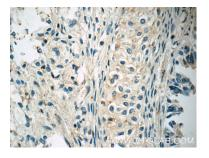
For technical support and original validation data for this product please contact:T: 4006900926E: Proteintech-CN@ptglab.comW: ptgcn.com

This product is exclusively available under Proteintech Group brand and is not available to purchase from any other manufacturer.

Selected Validation Data







Immunohistochemical analysis of paraffinembedded human lung tissue slide using 15943-1-AP (Collagen Type II antibody at dilution of 1:50 (under 40x lens).