For Research Use Only

ADAT1 Polyclonal antibody

Catalog Number: 15482-1-AP



Basic Information

Catalog Number:

15482-1-AP

Size:

280 µg/ml

Source:

Rabbit

Sotype:

GenBank Accession Number:

BC002758

GeneID (NCBI):

23536

UNIPROT ID:

Q9BUB4

Full Name:

Recommended Dilutions: WB 1:500-1:1000 IF/ICC 1:50-1:500

Antigen affinity purification

Purification Method:

Isotype: IgG

adenosine deaminase, tRNA-specific

Immunogen Catalog Number:

AG7824 Calculated MW:

55 kDa Observed MW: 55 kDa

Applications

Tested Applications: WB, IF/ICC, ELISA Species Specificity: human, mouse, rat Positive Controls:

WB: mouse ovary tissue, human heart tissue

IF/ICC: MCF-7 cells,

Background Information

Storage

Storage:

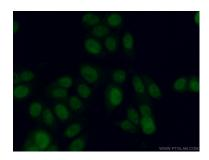
Store at -20°C. Stable for one year after shipment.

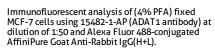
Storage Buffer


PBS with 0.02% sodium azide and 50% glycerol pH 7.3.

Aliquoting is unnecessary for -20°C storage

Selected Validation Data







mouse ovary tissue were subjected to SDS PAGE followed by western blot with 15482-1-AP (ADAT1 antibody) at dilution of 1:500 incubated at room temperature for 1.5 hours.