For Research Use Only

Cadherin-16 Polyclonal antibody Catalog Number:15107-1-AP Featured Product 9 Publication

Featured Product 9 Publications


oroteintech Antibodies | ELISA kits | Proteins www.ptglab.com

Basic Information	Catalog Number: 15107-1-AP	GenBank Accession Number: BC027912		Purification Method: Antigen affinity purification	
	Size:	GenelD (NCBI):		Recommended Dilutions:	
	400 µ g/ml	1014		WB 1:2000-1:16000	
	Source: Rabbit	UNIPROT ID: 075309		IHC 1:50-1:500	
	Isotype: Full Name: IgG cadherin 16, KSP-cadherin				
	Immunogen Catalog Number: AG4343	Calculated MW: 90 kDa Observed MW: 130 kDa			
Applications	Tested Applications:				
	WB, IHC, ELISA Cited Applications:			WB : mouse kidney tissue, human kidney tissue, HE 293 cells, rat kidney tissue	
	WB, IF Species Specificity: human, mouse, rat	Species Specificity: Carcinoma		aan kidney tissue, human renal cell a tissue	
	Cited Species: human, mouse Note-IHC: suggested antigen retrieval with TE buffer pH 9.0; (*) Alternatively, antigen retrieval may be performed with citrate buffer pH 6.0				
					Background Information
Votable Publications	Author	Pubmed ID	Journal	Application	
Iotable Publications	Author Petrina Koumarianou	Pubmed ID 27780871	Journal J Cell Sci	Application WB,IF	
Notable Publications					
Notable Publications	Petrina Koumarianou	27780871	J Cell Sci	WB,IF	

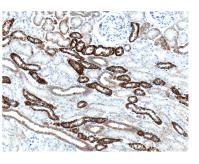
For technical support and original validation data for this product please contact: E: Proteintech-CN@ptglab.com T: 4006900926 W: ptgcn.com

This product is exclusively available under Proteintech Group brand and is not available to purchase from any other manufacturer.

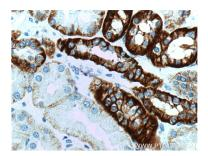
Selected Validation Data



Various lysates were subjected to SDS PAGE followed by western blot with 15107-1-AP (Cadherin-16 antibody) at dilution of 1:8000 incubated at room temperature for 1.5 hours.



Immunohistochemical analysis of paraffinembedded human kidney tissue slide using 15107-1-AP (Cadherin-16 antibody at dilution of 1:200 (under 10x lens).



Immunohistochemical analysis of paraffinembedded human kidney tissue slide using 15107-1-AP (Cadherin-16 antibody at dilution of 1:200 (under 40x lens).