For Research Use Only

CD5 Monoclonal antibody

Catalog Number:67278-1-lg



Basic Information	Catalog Number: 67278-1-Ig	GenBank Accession Number: BC027901	Purification Method: Protein A purification
	Size: 2100 ug/ml	GeneID (NCBI): 921	CloneNo.: 4D12C10
	Source: Mouse Isotype: IgG2b Immunogen Catalog Number: AG11065	ENSEMBL Gene ID: ENSG00000110448 UNIPROT ID: P06127	0110448 IHC 1:1000-1:4000 D: IF-P 1:200-1:800
		Calculated MW: 495 aa, 55 kDa	
		Applications	
Species Specificity: human	IHC : human tonsillitis tissue, IF-P : human tonsillitis tissue,		
Note-IHC: suggested antigen retrieval with TE buffer pH 9.0; (*) Alternatively, antigen retrieval may be performed with citrate buffer pH 6.0			
Background Information	CD5 is a type I transmembrane glycoprotein of the scavenger receptor cysteine-rich family (PMID: 12403363). CD5 is expressed on a majority of thymocytes, mature T cells, B cell subsets, and peripheral blood dendritic cells (PMID: 9858516; 6156984; 10379049; 1384337). CD5 may act as a receptor in regulating T-cell proliferation. It functions as a negative regulator of TCR signaling during thymocyte development (PMID: 7542801).		
Storage	Storage: Store at -20°C. Stable for one year Storage Buffer: PBS with 0.02% sodium azide and Aliquoting is unnecessary for -20°	50% glycerol pH 7.3.	


For technical support and original validation data for this product please contact:T: 4006900926E: Proteintech-CN@ptglab.comW: ptgcn.com

This product is exclusively available under Proteintech Group brand and is not available to purchase from any other manufacturer.


Selected Validation Data



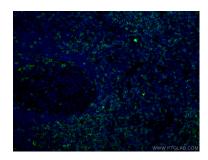
Immunohistochemical analysis of paraffinembedded human tonsillitis tissue slide using 67278-1-1g (CD5 antibody) at dilution of 1:2000 (under 10x lens). Heat mediated antigen retrieval with Tris-EDTA buffer (pH 9.0).



Immunohistochemical analysis of paraffinembedded human tonsillitis tissue slide using 67278-1-1g (CD5 antibody) at dilution of 1:2000 (under 40x lens). Heat mediated antigen retrieval with Tris-EDTA buffer (pH 9.0).



Immunofluorescent analysis of (4% PFA) fixed human tonsillitis tissue using CD5 antibody (67278-1-Ig, Clone: 4D12C10) at dilution of 1:400 and CoraLite®488-Conjugated AffiniPure Goat Anti-Mouse IgG(H+L).



Immunofluorescent analysis of (4% PFA) fixed human tonsillitis tissue using CD5 antibody (67278-1-Ig, Clone: 4D12C10) at dilution of 1:400 and Coralite®488-Conjugated AffiniPure Goat Anti-Mouse IgG(H+L).